

B265LH screenshot courtesy of Furuno

# **Thru-Hull Chirp Transducers**

As Chirp technology remains at the forefront of echo sounder development, AIRMAR continues to add transducers for every installation type.

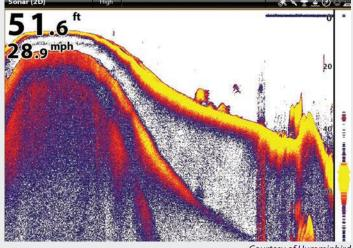
When performance matters most, we've got you covered.

#### The Benefits of AIRMAR's Chirp-ready Transducers


- One broadband transducer covers up to 117 kHz of bandwidth – greater opportunities to detect fish in the water column
- Superior resolution precise separation between baitfish and gamefish represented on the display with crisp images
- Enhanced bottom fishing resolve targets close to the bottom or near structure/wrecks
- · Amazing detail recognize haloclines and thermoclines
- Improved signal to noise ratio find fish and track bottom at high boat speeds







Courtesy of Humminbird

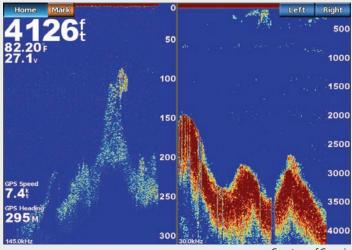


#### **Benefits of Thru-Hull Transducers** with High Performance Fairing

Thru-hull installations provide best performance compared with other installation options for many reasons.

- Used on boats 25 ft or longer and provides the best performance because the transducer face is in contact with the water (but low enough to avoid air bubbles)
- The fairing compensates for hull deadrise and reduces turbulence over the transducer face, which allows tracking at speeds over 30 knots (35 MPH)
- When mounted in clean water (forward of propellers and running gear), thru-hulls produce the most effective signal return since nothing on the vessel interferes with the transducer's active surface

### The best fishing stories begin with the right transducer.



Courtesy of Garmin

#### Why does frequency matter?

Selecting the best frequency for your specific application is very important. The good news is that once you know what frequency will work best for the type of fishing you do, there's an AIRMAR transducer designed to maximize the performance of your sounder.

AIRMAR Chirp transducers are available in various frequency combinations:

- · Dual Band:
  - Low/High (LH)
  - Low/Medium (LM)
  - Low/High Wide (LHW)
  - Low Wide/Medium (LWM)
- Single Band:
  - Low
  - Medium
  - High
- High Wide

#### Low Frequency = Greater Depth (ex. 42-65 kHz)

- · Sound waves will not present as clear a picture of the bottom on the display, but will sound down in very deep areas where high frequency sound waves cannot reach
- Provides greater depth range, wider beamwidth, and ultimately more coverage under the boat
- Chirp signal processing technology used with AIRMAR broadband, Chirp-ready transducers provides more detail at greater depths and is less susceptible to noise
- · Great for operating at high boat speeds


#### High Frequency = Greater Detail (ex. 130-210 kHz)

- More sensitive to small targets and will send back detailed information which will display as crisp, high-resolution images on the echosounder screen
- · Best for shallower water and popular with anglers fishing at depths less than 1500 feet

#### **Medium Frequency = The Best of Both Worlds** (ex. 80-130 kHz)

- Provides the ability to sound deeper than the high frequency, along with better resolution than the low frequency
- Wider beam than the high frequency, achieving more coverage under the boat and greater opportunity to find fish
- · Clear images at higher boat speeds

# Thru-Hull 1 kW

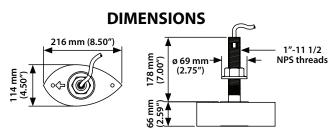


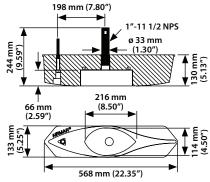
#### **Features:**

- Depth & fast-response water-temperature sensor
- · Bronze transducer housing with High-Performance Fairing
- Boat Size: 8 m (25') and above
- · Hull Type: Fiberglass, wood, or metal
- Engine Type: Inboard, Outboard or I/O



8-Internal
Broadband Ceramic
Assemblies





#### **B265LH**

#### **Low & High Frequency**

- Low—42 kHz to 65 kHz
  25° to 16° beamwidth
  Maximum depth 3000 ft
- High—130 kHz to 210 kHz
   10° to 6° beamwidth
   Maximum depth 1000 ft
- 103 kHz of total bandwidth from one transducer

#### **B265LM**

#### **Low & Medium Frequency**

- Low—42 kHz to 65 kHz
   25° to 16° beamwidth
   Maximum depth 3000 ft
- Medium—85 kHz to 135 kHz
   16° to 11° beamwidth
   Maximum depth 1500 ft
- 73 kHz of total bandwidth from one transducer

# WIDE

#### **B275LHW**

#### **Low & High Wide Frequency**

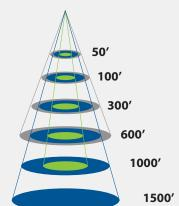
- Low—42 kHz to 65 kHz
   25° to 16° beamwidth
   Maximum depth 3000 ft
- High—150 kHz to 250 kHz
   25° constant beamwidth
   Maximum depth 500 ft
- 123 kHz of total bandwidth from one transducer

#### Bottom Coverage Relative to Frequency and Depth

	Beam Coverage at High Frequency				
Depth	B265LH 130 kHz-210 kHz	B265LM 85 kHz-135 kHz	B275LHW 150 kHz-250 kHz		
50 ft	10 ft	14 ft	22 ft		
100 ft	20 ft	28 ft	44 ft		
300 ft	53 ft	84 ft	134 ft		
600 ft	104 ft	168 ft	266 ft		
1000 ft	174 ft	280 ft	Too Deep		
1500 ft	Too Deep	420 ft	Too Deep		
2000 ft	Too Deep	Too Deep	Too Deep		


This chart compares the high and medium ceramic elements inside the transducer, showing the difference in bottom coverage under the boat.


The low frequency in each of these transducer models is the same (42 kHz - 65 kHz). The maximum depth range sounds to 3,000 ft.



B265LH – High Frequency 130 kHz-210 kHz B265LM – Medium Frequency

B265LM – Medium Frequency 85 kHz-135 kHz B275LHW – Wide beam Frequency 150 kHz-250 kHz The fish must be in the beam to be represented on the display.





# Thru-Hull 2 kW

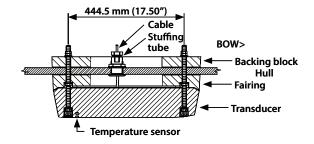


#### **Features:**

- Depth & fast-response water-temperature sensor
- Urethane transducer housing with High-Performance Fairing
- Boat Size: 12 m (40') and above
- · Hull Type: Fiberglass, wood, or metal
- Engine Type: Inboard, Outboard or I/O



# DIMENSIONS 20 mm (25.44%) (2.10,4) (2.48,6) (3.48,6) (3.48,6)



#### **R109LH**

#### **Low & High Frequency**

- Low—38 kHz to 75 kHz
   19° to 10° port/star
   10° to 5° fore-aft beam
   Max. depth 6000 ft
- High—130 kHz to 210 kHz 8° to 4° beam Max. depth 1500 ft
- 117 kHz of total bandwidth from one transducer

#### **R109LM**

#### **Low & Medium Frequency**

- Low—38 kHz to 75 kHz
   19° to 10° port/star
   10° to 5° fore-aft beam
   Max. depth 6000 ft
- Medium—80 kHz to 130 kHz
   13° to 8° beam
   Max. depth 3000 ft
- 87 kHz of total bandwidth from one transducer

#### **R109LHW**

#### **Low & High Wide Frequency**

- Low—38 kHz to 75 kHz
   19° to 10° port/star
   10° to 5° fore-aft beam
   Max. depth 6000 ft
- High—150 kHz to 250 kHz 25° constant beam Max. depth 500 ft
- 137 kHz of total bandwidth from one transducer

#### ULTRA WIDE

#### **R409LWM**

#### **Low & Medium Frequency**

- Low—40 kHz to 60 kHz
   40° constant
   beamwidth
   Max. depth 4000 ft
- Medium—80 kHz to 130 kHz
   13° to 8° beam
   Max. depth 3000 ft
- 70 kHz of total bandwidth from one transducer

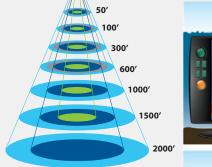
#### Bottom Coverage Relative to Frequency and Depth

	Beam Coverage at High Frequency					
Depth	R109LH 130 kHz- 210 kHz	R109LM 80 kHz- 130 kHz	R109LHW 150 kHz- 250 kHz	R409LWM 40 kHz- 60 kHz		
50 ft	6 ft	10 ft	22 ft	36 ft		
100 ft	14 ft	24 ft	46 ft	73 ft		
300 ft	42 ft	70 ft	134 ft	220 ft		
600 ft	84 ft	136 ft	266 ft	440 ft		
1000 ft	140 ft	226 ft	Too Deep	730 ft		
1500 ft	210 ft	340 ft	Too Deep	1092 ft		
2000 ft	Too Deep	456 ft	Too Deep	1456 ft		

This chart compares the high and medium ceramic elements inside the transducer, showing the difference in bottom coverage under the boat.

Low frequency in each of these transducers models is the same (38-75 kHz) except the R409LWM. This low frequency can range to 6,000 ft.







R109LH – High Frequency 130 kHz-210 kHz R109LM – Medium Frequency 80 kHz-130 kHz

> R109LHW – Wide beam Frequency 150 kHz-250 kHz

R409LWM – Ultra Wide Frequency 40 kHz-60 kHz





## Thru-Hull 2-3 kW



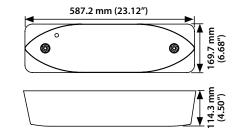
#### **Features:**

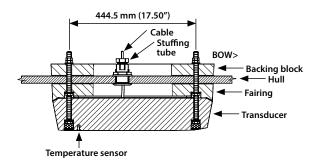
- Depth & fast-response water-temperature sensor
- · Epoxy transducer housing with High-Performance Fairing
- Boat Size: 12 m (40') and above
- Hull Type: Fiberglass, wood, or metal
- Engine Type: Inboard, Outboard or I/O



25-Internal Broadband Ceramic Assemblies

#### **DIMENSIONS**





#### **R509LH**

#### **Low & High Frequency**

- Low—28 kHz to 60 kHz
   23° to 9° port/star
   11° to 5° fore-aft beamwidth
   Maximum depth 10000 ft
- High—130 kHz to 210 kHz
   8° to 4° beamwidth
   Maximum depth 1500 ft
- 112 kHz of total bandwidth from one transducer

#### **R509LM**

#### **Low & Medium Frequency**

- Low—28 kHz to 60 kHz
   23° to 9° port/star
   11° to 5° fore-aft beamwidth
   Maximum depth 10000 ft
- Medium—80 kHz to 130 kHz
   13° to 8° beamwidth
   Maximum depth 3000 ft
- 82 kHz of total bandwidth from one transducer

# WIDE

#### R509LHW

#### **Low & High Wide Frequency**

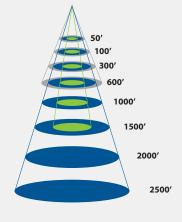
- Low—28 kHz to 60 kHz
   23° to 9° port/star
   11° to 5° fore-aft beamwidth
   Maximum depth 10000 ft
- High—150 kHz to 250 kHz
   25° constant beamwidth
   Maximum depth 500 ft
- 132 kHz of total bandwidth from one transducer

#### Bottom Coverage Relative to Frequency and Depth

	Beam Coverage at High Frequency				
Depth	R509LH 130 kHz-210 kHz	R509LM 80 kHz-130 kHz	R509LHW 150 kHz-250 kHz		
50 ft	6 ft	10 ft	20 ft		
100 ft	14 ft	24 ft	46 ft		
300 ft	42 ft	68 ft	132 ft		
600 ft	84 ft	136 ft	264 ft		
1000 ft	140 ft	228 ft	Too Deep		
1500 ft	208 ft	340 ft	Too Deep		
2000 ft	Too Deep	456 ft	Too Deep		
2500 ft	Too Deep	570 ft	Too Deep		

This chart compares the high and medium ceramic elements inside the transducer, showing the difference in bottom coverage under the boat.


Low frequency in each of these transducer models is the same (28 kHz - 60 kHz). The maximum depth range sounds to 10,000 ft.




R509LH – High Frequency 130 kHz-210 kHz R509LM – Medium Frequency

R509LM – Medium Freque 80 kHz-130 kHz

R509LHW – Wide beam Frequency 150 kHz-250 kHz The fish must be in the beam to be represented on the display.





#### The Chirp Advantage

Traditional sounders operate at only two discrete frequencies – typically 50 kHz and 200 kHz. This results in limited depth range, resolution, and ultimately what targets can be detected in the water column.

In contrast, AIRMAR's game-changing Chirp-ready transducers provide over 70+ kHz of bandwidth. Transmitting over a wide frequency band results in a greater opportunity to detect what is in the water column. As a result, all targets detected in the entire bandwidth will be seen on the display-even those fish holding close to the bottom-ultimately improving target detection, detail, and range resolution.

Most Chirp transducers vary their beam width as they sweep through their frequency range (low, medium, and high). At the lowest frequency the beam is the widest and it narrows as the frequency increases.

AIRMAR's new wide beam Chirp transducers are the exception to this rule and have a fixed beam width of either 25° or 40° across the frequency band. This translates into even more coverage under the boat, revealing more fish in the water column than ever before.

#### **Additional Mounting Options**

Tank Mount

In-Hull

Pocket Mount Keel Mount





Choosing your mounting option depends on the design of the hull as well as the material it's manufactured with, the boats intended use, and the desired level of performance.

#### **Need Help Choosing the Right Transducer?**

Download the free, award-winning iNstall app! It's a great tool that takes the guesswork out of selecting the right transducer for your application. Based on frequency, mounting, housing, and cable options, iNstall will reveal the

available option(s) and give you instant access to their specifications. Designed for iPhone, iPad and iPod smart phones and tablets running iOS 6.1 and newer.

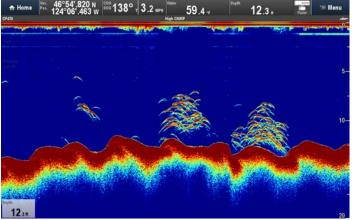




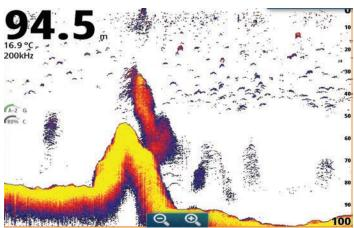
©Airmar Technology Corporation







Courtesy of Raymarine



Courtesy of Navico





www.airmar.com

ThruHullChirp\_BR2017\_rD 09/20/17

