
ELECTRONIC SECURITY ALARM SYSTEMS







About JABLOTRON

JABLOTRON ALARM a.s. is a private company established in 1990. At the beginning it had only a few employees and was originally intended to commission industrial applications involving computer technology. Due to a serious downturn in commissions in this field the company then turned to developing and manufacturing its own products for the electronic security market. The product range grew to meet the demands of the expanding Czech security market. With this growth in production and variety of products came the need for more space for our business operations.



With growing production there was also a continuous demand for new premises. At first Jablotron managed with restored areas of large buildings, but after 1998 bought its very own new premises in Pod Skalkou street, Jablonec to also include customer services such as the Sales, Technical Support, and Service Departments.

Jablotron opened subsidiary companies in Taiwan and Slovakia to promote top-standard and effective business activities abroad, the main goal of these being the global marketing of Jablotron products.

In 2005 the JabloCom company was established: which specializes in the design, development and production of GSM terminal devices such as the "big mobiles", communication appliances, voice and image processing, and network and central monitoring solutions.





The Jablotron Group, with all its subsidiaries, has 10,000 m² and over 250 employees at its disposal. Jablotron Group's annual sales figures has reached over 1 billion Czech crowns (35 million Euros), mainly due to thriving exports to practically the whole world. We maintain a quality management system which fulfils the requirements of ISO 9001:2001 and we offer high quality production and have highly controlled processes which we have implemented since 1999.

Development

This covers the innovation and design of electronic security devices for homes and businesses, remote home automation, communications, advanced car alarms and baby breath monitors. JabloCom is focused on



the design and development of GSM terminal devices, communication applications, voice and image processing, network solutions & central monitoring.

Production

In this field JABLOTRON ALARM a.s. provides technical data and support for its products (bill-of-material documentation, the construction of electronic test jigs and quality systems). Jablotron organises and monitors the



realisation of short production runs, prototypes and test runs for new products. Sophisticated electronic manufacturing of prototype series and regular series production is performed by various world-class outsourced production companies, both home and abroad.

Sales and Marketing

The Czech and Slovak market is based on a network of loyal wholesalers. Jablotron's Export Department has achieved an impressive sales growth into more than 70 countries all over the globe. Expanding this market



mainly takes the form of organized training sessions for existing and new installer companies.

Training sessions

Jablotron paves the way to co-operating with existing and new installation companies through professional training sessions. Our tried-and-tested training methods which have repeatedly lead to more adoption of



our products in the market has even been effectively adopted by our international distributors.

Our mission

Jablotron develops and manufactures electronics, especially in the field of security systems, home automation and communications. Being flexible and innovative we are capable of bringing technically new solutions to the market ahead of most of our competitors.

Our marketing and sales strategy is based on providing permanent and systematic support to installers and integrators who decide to implement our products. Every one who is genuinely interested in serving his/her customers in a fair and professional manner is welcome to join our large scale "Jablotron family". We understand and take it seriously that long-term prosperity can only be achieved by both the end users and the people dealing in our products being truly satisfied.

Jablotron started in the year 1990 from zero and so far we have good recognition in the markets we sell to. We have never lacked courage in bringing new thoughts and dreams into existence. While providing training and support to the people who install and use our goods we also carefully listen to their ideas on how to improve what we make. We do not want to boast, but we would really be happy if you would give us a chance to prove to you that Jablotron is the right choice for you.



Ing. Dalibor Dedek, Managing Director

Awards received

JABLOTRON ALARM a.s. is frequently given awards for its products from many important security shows around Europe and Asia.

JA-80 Oasis

Gold Amper 2009, Prague, Czech Republic ELO SYS 2007, Slovakia Grand Prix Pragoalarm 2007, Prague, Czech Republic Silver Winner HKEIA AWARD 2006, Hong Kong Prize for "Best Design 2005", Prague, Czech Republic

JA-63KRG Electronic Security Alarm System

Gold Medal Coneco 2004, Bratislava, Slovakia Gold Zbroja 2004, Securex, Poznan, Poland Grand Prix Security Bratislava 2004, Slovakia

















JA-60GSM Communicator

ELO SYS 2005, Slovakia

Grand Prix Amper 2004, Prague, Czech Republic

ATHOS CA-1201 GSM Car Alarm System

Exhibition prize: Prix Security Bratislava 2004, Slovakia

JA-65 MAESTRO Control Panel

Grand Prix Pragoalarm 2002, Prague, Czech Republic Secutech Innovation Award 2002, Taipei, Taiwan

JA-60 COMFORT Wireless Electronic Alarm System

Securex, Gold Medal 2003, Poznan, Poland Main Prize, Prix Security 2002, Bratislava, Slovakia Grand Prix, Pragoalarm 2001, Prague, Czech Republic Secutech Innovation Award 2001, Taipei, Taiwan



ČESTNÉ UZNÁNÍ







Wireless Home Security System





JA-82K



JA-83K

Oasis Control Panels

Oasis control panels are modular systems, which provide 50 addresses for wireless devices (01 to 50). It is based on a main board which offers 4/10 hard-wired zones. The main board can be extended with other expansion modules - the JA-82R is a radio module which enables you to enrol up to 50 JA-8x wireless items to the control panel, the JA-82C is a module for another 10 hard-wired inputs, which expand the capacity of the control panel to up to 14/30 hard-wired zones. Oasis uses the reliable 868 MHz communication band for radio communication. The security of wireless communication is maximized by the use of a floating code and digital transmissions. Installation is done easily via a directly or remotely connected computer. Wireless detectors of the Oasis system are powered by 3.6 V lithium batteries with a 3 year life time. The capacity of batteries is checked regularly and need of replacement is reported. Connected devices can be assigned to 3 sections: A, B or C. Assignments to sections either have an effect when partial setting is used (A, AB, ABC is set) or if the system was split into two independent partitions A and B, with a common section C. The control panel is controlled by keypads, remote controls or remotely e.g. by mobile phone via one of the communicators. The RFID card reader is built into the system keypad. The system can be controlled by up to 50 codes or cards. Important events in the system are saved in the internal memory of the control panel, i.e. the last 255 events with the date and time stamp. Optional communicators

JA-82K / JA-83K

359 x 297 x 105 mm

	JA-82K / JA-83K
Communication band	868 MHz
Number of zones	50
Number of wireless zones (wi	th JA-82R) up to 50
Zone bypassing	permanent or temporary
Number of sections for partia	l setting 3 – A, B, C
Number of subsystems for a s	split system 2
	with a common section
Number of operating codes	50 users + 1 master,
	service one
Number of operating cards	50
Events memory 2	55 last with time and date
Voltage	230 V, 50 Hz
External warning output EW	switching to GND,
	max. load 0.5 A
Internal warning output IW	switching to GND,
	max. load 0.5 A
Programmable output PGX, P	
	switching to GND
	\
Complies with EN 50130)-4, EN 55022, EN 60950-1
	7-4, EN 33022, EN 60930-1
SPECIFIC VALUES	-4, EN 33022, EN 60930-1
SPECIFIC VALUES Number of hard-wired zones	
SPECIFIC VALUES Number of hard-wired zones JA-82K	4 (maximum 14)
SPECIFIC VALUES Number of hard-wired zones JA-82K JA-83K	
SPECIFIC VALUES Number of hard-wired zones JA-82K JA-83K Back-up battery	4 (maximum 14) 10 (maximum 30)
SPECIFIC VALUES Number of hard-wired zones JA-82K JA-83K Back-up battery JA-82K	4 (maximum 14) 10 (maximum 30) 12 V, 1.3 Ah or 2.2 Ah
SPECIFIC VALUES Number of hard-wired zones JA-82K JA-83K Back-up battery JA-82K JA-82K	4 (maximum 14) 10 (maximum 30) 12 V, 1.3 Ah or 2.2 Ah 12 V, from 7 to 18 Ah
SPECIFIC VALUES Number of hard-wired zones JA-82K JA-83K Back-up battery JA-82K JA-83K Back-up power supply output	4 (maximum 14) 10 (maximum 30) 12 V, 1.3 Ah or 2.2 Ah 12 V, from 7 to 18 Ah
SPECIFIC VALUES Number of hard-wired zones JA-82K JA-83K Back-up battery JA-82K JA-83K Back-up power supply output	4 (maximum 14) 10 (maximum 30) 12 V, 1.3 Ah or 2.2 Ah 12 V, from 7 to 18 Ah epermanently, max 700 mA,
SPECIFIC VALUES Number of hard-wired zones JA-82K JA-83K Back-up battery JA-82K JA-83K Back-up power supply output JA-82K JA-82K JA-82K JA-82K	4 (maximum 14) 10 (maximum 30) 12 V, 1.3 Ah or 2.2 Ah 12 V, from 7 to 18 Ah permanently, max 700 mA, temporary up to 1A
SPECIFIC VALUES Number of hard-wired zones JA-82K JA-83K Back-up battery JA-82K JA-83K Back-up power supply output JA-82K JA-82K JA-82K JA-82K	4 (maximum 14) 10 (maximum 30) 12 V, 1.3 Ah or 2.2 Ah 12 V, from 7 to 18 Ah epermanently, max 700 mA,
SPECIFIC VALUES Number of hard-wired zones JA-82K JA-83K Back-up battery JA-82K JA-83K Back-up power supply output JA-82K JA-82K 12 V, 400 mA JA-83K 12 V, 1.1 A perman	4 (maximum 14) 10 (maximum 30) 12 V, 1.3 Ah or 2.2 Ah 12 V, from 7 to 18 Ah permanently, max 700 mA, temporary up to 1A

can be supplied for the control panel — a GSM communicator, a combined LAN/PSTN communicator or a voice PSTN one which can be combined with a GSM communicator. When a suitable communicator is used, the user can be reported to by SMS message on his personal phone about selected events, detailed reports are sent to the ARC and the installer can also be informed about a need for service. Remote access to the system is possible from a mobile phone or by Internet as well as the user being able to operate devices in the house (heating system, sun-blinds, illumination etc). There are two programmable outputs in the control panel, PGX and PGY whose functions can be configured. The PG outputs are not only available as physical control-panel terminals, but also as radio signals for the control of UC and AC receiver outputs. The control panel offers many other automation functions. A heating system can be optimized and energy used efficiently when wireless thermostats are used. The wide range of wireless detectors, controllers, sirens and automation modules offers maximum variations of solutions tailored to customer's needs. Simple and modern design of the Oasis components enables installation to every interior. The system was developed with regard to easy installation (mains-powered control panel, optional communication modules, comfortable programming from PC or Internet) and mainly with regards to comfortable and easy operating and monitoring of the system by the user. All texts in Oasis are editable to provide clear and understandable information.

JA-83K

JA-80 Oasis

JA-80Z Repeater

Communication band	868 MHz
Number of wireless zones	40
Number of hard-wired inputs	1
Voltage	230 V, 50 Hz
Back-up battery	12 V, 2.2 Ah
Back-up power supply output	0.7 A permanently
External warning output EW	switching to GND,
	max. load 0.5 A
Internal warning output IW	switching to GND,
	max. load 0.5 A
Programmable output	PGX, PGY max. 0.1 A,
	switching to GND
Dimensions	258 x 214 x 77 mm
Complies with EN 50130-	-4, EN 55022, EN 60950-1

The Oasis repeater is used for extending the communication range in places where due to local conditions some remote components cannot communicate with the control panel directly. The repeater sends the signal from the detector with a short delay to prevent any conflict with the detector's transmission. The repeater offers 40 addresses and copies the status of the outputs PGX, PGY, IW and EW of the Oasis control panel. The repeater does not work with the JA-84P detector, JA-8xF keypads and JA-80A siren.



Oasis Wireless **House Security** System JA-80 Oasis

OLink

Programming Software

OLink software provides an installer with an easy way to set and program all the parameters of the system in a pleasant user environment. A user can operate and monitor his system and change the available functions. A JA-80T USB interface is used for connecting the control panel with a computer, a Bluetooth version of the interface is also available (JA-80BT). With the new version of Olink and the communicator JA-82Y there is possible remote access via internet.



OPERATING

System keypads, wireless controllers - key fobs, RFID cards - up to 50 automatic timers



HOME AUTOMATION

Intelligent regulation of temperature, direct operation of devices, operating of inputs, gates etc.









SPECIAL FUNCTIONS

Guarding the car, fire alarms and the motion of people, reporting of selected events via SMS, wireless door bell and many others



COMMUNICATION

Sending SMSes about system status to users, forwarding reports to ARCs, voice calling, building bugging, remote access and remote control via GSM/GPRS, LAN/TEL or voice PSTN communicator



ARC CONNECTION

IP, Jablotron GPRS or CID protocol transmission to ARC



SIRENS

external, totally wireless, interior wireless, special outputs for hardwired sirens



DIRECT CONNEC-TION TO A PC

Programming, monitoring – events statements, operating the system, operating automation in a building



REMOTE ACCESS

Via GSM network (GPRS, SMS and voice), via Internet, through PSTN lines, programming, operating the system, monitoring, home automation

Communicators



GSM Communicator

The abilities of the Oasis system are extended by the optional JA-82Y GSM communicator. GSM communication improves the security of data transfer from the control panel in comparison to a PSTN connection. The JA-82Y communicator allows remote access via GSM and the Internet. The events are reported to up to 8 telephone numbers via SMS or voice messages and to up to 2 ARCs. For the voice reporting, you can record up to 7 messages for different events. The JA-82Y has a built-in module for receiving pictures from the JA-84P camera PIR detector, thanks to that the images from the PIR-camera are transferred to a secure server and consequently to a mobile phone. The communicator also enables system programming and operating by a phone (calling-in **JA-82Y**

JA-80V

JA-80X

Compatible with JA-8x control panels	
Voltage 12	2 V DC (from the control panel)
Standby consumption	approx. 35 mA
(dep	ends on GSM signal strength)
Peak consumption (while o	communicating) 1 A
Communication frequency	GSM JA-82Y - QUAD-BAND,
	850/900/1800/1900 MHz
	JA-80Y - 900/1800 MHz
Output power of transmitte	er 2 W for GSM 900,
	1 W for GSM 1800
Communication channels	GSM voice/SMS/GPRS data
Phone numbers for phone	reporting 8
Protocols (ARC)	Contact ID, SMS CID, IP CID
AUX output (JA-80Y)	60 V/100 mA
Complies with EN 5	50131-1, EN 50136-2-1 ATS 4,
ATS 5 using	g CID protocol and zero-delay
	in communication

and using the communicator's voice menu or by SMS commands) as well as remote control of the system (or home appliances) from authorized numbers for free. The most convenient remote access via Internet is offered by free OLink software (ver. 2.0 and higher) which provides operating and full programming of the system in a user friendly environment from your computer connected to the Internet. Olink software also enables communicator firmware uploads. The JA-80Y offers data transmission to ARCs and the transfer of detailed information about the system via SMS messages to the user of the system using up to 8 phone numbers. The communicator allows two-way remote access to the control panel via the www.GSMLink.cz website or from a phone via DTMF commands. Operating the system and home appliances is possible from the web site and also from a phone using SMS or DTMF commands. Bugging voice communication is possible by connecting an SP-02 intercom.



LAN / TEL Communicator

The JA-80V communicator is used for reporting events and communication via a LAN (Ethernet) computer network and also via a PSTN line. It allows reporting events in the form of SMS messages (up to 8 phone numbers), reporting events by phone calls with the forwarding of an acoustic signal and data forwarding to 2 ARCs. The communicator allows two-way remote access to the

Compatible with control panels type JA-8x

Voltage 12 V DC (from the control panel)

Standby consumption approx. 35 mA

Phone numbers for phone calls 8

Protocols PCO Contact ID, IP CID

Complies with EN 50131-1/2006, EN 50136-1-1, 2-1 as:

ATS 5 if ID CID protocol is used and the repeating period is set to zero

control panel. It is possible to operate and program the system remotely via phone (dial in and use of keypad or via SMS commands) or via the secure website www.GSMLink.cz. It is possible to connect the communicator either to a LAN network or to a PSTN line. If only the PSTN line is connected, it is possible to operate the system remotely via phone, report events via SMS, make phone calls and report to one ARC in CID protocol. If there is only a LAN connection then remote access via the Internet and event reporting to one ARC in IP CID protocol is possible.



Voice Module

The JA-80X voice module is used for the reporting of voice messages from the Oasis system via a PSTN line. It allows the recording of up to 5 voice messages which can be forwarded to up to 4 phone numbers. The communicator can also forward reports to ARCs in CID protocol. It is con-

Compatible with control panels type JA-8x

Voltage 12 V DC (from the control panel)

Phone numbers for phone calls 4

Protocols (ARC) Contact ID

Complies with EN 50136-1-1, EN 50136-2-1,

ANSI C63.4, EN 55022, EN 50130-4, EN 60950-1

nected to the control panel bus by an RJ cable and it is possible to install it separately or in connection with a JA-80V or JA-80V communicator. The communicator allows remote operating and programming of the system from a phone by DTMF commands.

and Oasis Sirens

JA-68

Voltage	12 V DC (from the control panel)
Standby consumption	4 mA
Peak consumption	50 mA
Outputs	8 semiconductor switches
	+ 1 switch over relay
Maximum current for s	ingle output activation 200 mA
Maximum current for 0	C, NC or NO activation 1A/60 V
Minimum output activa	ation time 10 sec.
Complies with	EN 50130-4, EN 55022

Universal Output Module

The module provides eight factory pre-programmed semiconductor outputs and a switchover relay output and is suitable for the systems of the JA-80 Oasis, JA-63 PROFI and JA-65 MAESTRO series. The relay can be configured using 10 DIP switches which allows for multiple function assignment. There is no limit to the number of JA-68 modules used in the system and the JA-68 module can be combined with GSM, LAN or PSTN (landline) communicators.





JA-80A

Communication band	868 MHz
Voltage	Jablotron BAT-80 lithium battery
	(included)
Calculated battery lifeti	me approx. 5 years
(connection frequency	every 50 s, flashing switched off)
Siren	piezoelectric, 112 dB
Max. acoustic signal of	siren 3 minutes
Max. time of flashing	30 minutes after alarm
Communication range	approx. 300 m (open area)
Enclosure protection	IP 34D
Dimensions	230 x 158 x 75 mm
Operating environment	class IV outdoor

checks transmissions to keep the radio connection.

Wireless External Siren

The JA-80A wireless external siren is used for wireless communication with radio control panels of the JA-8x series. The siren is totally wireless, powered only by a lithium battery and there is no need for an external supply. Installation is therefore easily done and there is no need to find suitable supplies in the attic and a difficult power supply solution is avoided. The siren warns the surrounding area when a building is intruded. Handling which is not authorised such as tearing the siren off the wall, opening the cover etc is signalled to the system.

Communication with the control panel is two-way. The siren regularly checks its functions, battery status and

JA-80L

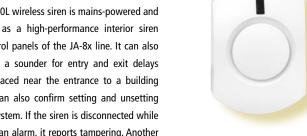
Communication band	868 MHz
Voltage	230 V, 50 Hz, 1 W
Siren	piezoelectric, 95 dB/1 m
Sounds (melodies)	8 optional
No. of remote buttons and	d detectors 8 of Oasis type
	and control panels type JA-8x
Communication range	approx. 100 m (open area)
Dimensions	90 x 65 x 45 mm
Security grade	2 (EN 60950)
The JA-80L complies with	ETSI EN 300220, ETS 300683
and EN 60950	

the different sounds or melodies to them.

used with RC-89 or RC-88 buttons. The siren is able to react to events from several different detectors and match

Wireless Indoor Siren

The JA-80L wireless siren is mains-powered and is used as a high-performance interior siren for control panels of the JA-8x line. It can also work as a sounder for entry and exit delays when placed near the entrance to a building and it can also confirm setting and unsetting of the system. If the siren is disconnected while there is an alarm, it reports tampering. Another additional function is the signalling of detector triggering (e.g. somebody enters the building). It can also be used as a wireless door bell when





System Keypads















Wireless Keypad with Graphics Display

JA-81F

The JA-81F is an Oasis two-way communicating keypad used for wireless operating and programming of the JA-8x control panels with a slim design and graphical display. The JA-81F offers an extended internal menu where a user can easily configure the keypad's parameters. The status of the control panel including information about door and window opening is shown on a display, LEDs and signalled by a built in acoustic indicator. The keypad also has three functional keys for quick setting of the system or individual partitions (A,B,C) if two level partial setting or a split system is used. It

Communication band	868 MHz
Voltage 2	2x lithium battery type CR123 (3 V)
Power supply adapte	(optional) DE01-12
Calculated battery life	etime approx. 3 years
Communication range	approx. 100 m (open area)
RFID cards	Jablotron PC-01 or PC-02
	(EM UNIQUIE 125 kHz)
Input for door detect	or NC
Dimensions	120 x 130 x 30 mm
Environment according	g to EN 50131-1 II. internal
	(-10 to +40 °C)
Security grade	2 (EN 50131-1, CLC/TS 50131-3,
	EN 50131-5-3)

has a hardwired input to which additional sensors can be connected – e.g. a magnetic detector for door opening. The type of reaction to triggering the wired input can be set at the control panel. All keypad text can be easily edited, directly on the keypad or conveniently via a computer and OLink software. Every keypad in the system can have its own texts. If battery powered, the keypad switches itself to sleep mode after 20 seconds in order to prolong battery lifetime. The keypad can be activated from the sleep mode simply by pressing its cover for easy operation of the built-in RFID card reader or automatically by triggering its hardwired input (e.g. by the magnetic contact placed on the entrance door).

The **JA-81F RGB** keypad offers variable background colours. The background colour of the display can be customized to suit the taste of customers, with one of the colours being settable as the so-called alert colour shown during fault or alarm situations to effectively attract attention of the user.



Wired Keypad with Graphics Display

JA-81E

The JA-81E is a hardwired version of the Oasis keypad. It offers the same functions as the JA-81F wireless keypad. The keypad is used to control and program the system and has a built-in proximity access card reader with an input for a separate door detector. The wired keypad is bus-powered.

The **JA-81E RGB** keypad offers variable background colours. The background colour of the display can be customized to suit the taste of customers, with one of the colours being setta-

Voltage	via the control panel bus
Standby concumption	30 mA
RFID cards	Jablotron PC-01 or PC-02
	(EM UNIQUIE 125 kHz)
Input for door detector	NC
Length of digital bus ca	ble max. 100 m
Dimensions	120 x 130 x 30 mm
Environment according	to EN 50131-1 II. internal
	(-10 to +40 °C)
Security grade	2 (EN 50131-1, CLC/TS 50131-3,
	EN 50131-5-3)

ble as the so-called alert colour shown during fault or alarm situations to effectively attract attention of the user.



Cards and Tags

PC-01 / PC-02

The PC-01 is a contact-free RFID card for opera-

RFID card EM UNIQUIE 125 kHz

ting the system. It is possible to program up to 50 access cards in an Oasis system. Presenting a card can also require a code entry for higher security, if programmed. The PC-02 is an access card with a "key fob" shape.

and RFID Readers

JA-80H

External Keypad with RFID Reader

Voltage	10 to 16 V DC
Standby consumption	approx. 60 mA
Enclosure protection	(EN 60529) IP 65
RFID cards	Jablotron PC-01 or PC-02
	(EM UNIQUIE 125 kHz)
Dimensions	46 x 150.5 x 22.5 mm
Length of supply cable	1 m
Enclosure protection	(EN 60529) IP 65
Security grade	2 (EN 50131-1, TS 50131-3)

The JA-80H keypad can be used in two modes — either as an external system keypad for the JA-8x control panel or as access control (door lock). The keypad has a built in RFID reader and can be installed outside a building. The keypad is connected to the Oasis control panel via a WJ-80 interface. When a valid code is entered or a valid card is presented and the keypad is in access control mode, the door will be

Compose ALARM
Keypads and
RFID Readers

opened together with triggering an entry delay if it is set. There is also a button with a door bell function on the keypad. When the button is pressed, the WJ-80 interface sends a radio signal for a JA-80L indoor wireless siren. The **JA-80N** is a version with an external RFID card reader only.

WJ-80

Compatible with JA-8x control panels Voltage supplied from the control panel bus Standby consumption approx. 60 mA (including JA-80H keypad) Load capacity of output relay max. 5 A/60 V 868 MHz Communication band Communication protocol with keypads Wiegand 26b 76 x 110 x 33 mm Dimensions Security grade 2 (EN 50131-1, EN 50131-5-3)

Wiegand Interface Module

The WJ-80 interface is used for the connection of a JA-80H external keypad or a JA-80N RFID card reader to a JA-8x control panel. It provides an output for an electric door lock, it has an input for a lock-opening button and wirelessly sends a door bell signal. The output for an electric door lock can react to the Oasis control panel's PGY output. The interface can also be used for connecting a non-Jablotron external keypad (reader) to the system with Wiegand 26b protocol (e.g. HID RK-40 and RK-10).



Do you care about your property?

Nowadays, it is not sufficient to lock the entrance door or to rely on neighbours' watchfulness.

A high fence, bars on the windows, solid blinds and guard gates can make a thief's work more difficult, but they cannot stop him. On the other hand, a thief can be attracted to a house or a flat with a "fortress" style. An electronic security system can be used as an effective and reliable guard.

The sirens sound at the property and information about the alarm is forwarded to the owner's mobile phone and best of all, also directly to a security agency – to an ARC.



Wireless Detectors



Compact PIR Motion Detector

This new compact wireless PIR detector is giving great performance and less visual impact. It works with Jablotron's Oasis alarm system. It is designed to detect human body movement over 112 m² of floor space inside buildings. The detection pattern can be modified by optional lenses.

Communication band	868 MHz
Voltage	3.0 V lithium battery, type CR123A
Calculated battery life	etime approx. 3 years
	(5 min. sleeping mode)
Communication range	approx. 300 m (open area)
Detection method	dual PIR with digital processing
	(2 levels)
Coverage	12 m
Angle	120°
Optional lenses	corridor, curtain, pet
Dimensions	85 x 60 x 55 mm
Security grade	2 (EN 50131-1,CLC/TS 50131-2-2,
	EN 50131-5-3)
Complies with	ETSI EN 300220, EN 50130-4,
	EN 55022, EN 60950-1



PIR Motion Detector

The JA-80P PIR motion detector detects human body movement inside buildings with many entrances. The response is either instant or delayed. Built-in tamper sensors protect against unauthorized contact. The detector performs regular self-testing and regularly reports to the system for full supervision. As an option, corridor, curtain and pet lenses can be used. The JA-80P also provides a wired input where additional detectors such as magnetic door detectors can be connected. The JA-80PB combines the JA-80P PIR motion sensor with a glass-break sensor in one housing. Each sensor is enrolled to the control panel separately. The dual technology glass-break sensor reacts to air pressure changes followed sound analysis to ensure a high immunity to false alarms.

JA-80P

JA-80W

JA-83P

Communication band	868 MHz	
Voltage JA-	80P - 1x lithium battery AA 3.6 V	
JA-80PB - 1x lithium battery AA 3.6 V — PIR		
and 1x lithium battery 1/2AA 3.6 V – GBS		
Calculated battery lifet	ime approx. 3 years	
	(5 min. sleeping mode)	
Communication range	approx. 300 m (open area)	
Detection method	dual PIR with digital processing	
	(2 levels)	
Coverage	12 m	
Angle	120°	
Optional lenses	corridor, curtain, pet	
Detection range (GBS)	up to 9 m	
Input for external detec	ctors (IN) NC	
Dimensions	110 x 60 x 55 mm	
Security grade	2 (EN 50131-1,CLC/TS 50131-2-2,	
	EN 50131-5-3)	
Complies with	ETSI EN 300220, EN 50130-4,	
	EN 55022, EN 60950-1	



Wireless PIR / MW Motion Detector

The detector is used for human motion detection in the interior of a building. Thanks to the combination of motion and microwave detection, the detector is highly resistant to false alarms.

When motion is sensed by the PIR detector, the MW detector is activated to confirm the triggering of the PIR. Only after receiving a confirmed alarm signal from the MW unit, the detector sends an alarm report to the control panel.

Communication b	and	868 MHz
Voltage		1x lithium battery AA 3.6 V
Calculated batter	y lifetime	approx. 2 years
Communication r	ange	approx. 300 m (open area)
Coverage		12 m
Angle		120°
Optional lenses		corridor, curtain, pet
MW detection ran	ge/MW fre	quency 0.5 to 20 m/9.35 GHz
Dimensions		110 x 60 x 55 mm
Security grade	2 (EN	50131-1, CLC/TS 50131-2-2,
		EN 50131-5-3)
Complies with	ETSI EN	300220, ETSI EN 300 440-1,
	EN 5013	30-4, EN 55022, EN 60950-1

Oasis

JA-84P

Motion PIR Detector with Camera and Flash

Communication band	868 MHz
Detection method	dual PIR with digital analysis,
	2 levels
Coverage with basic lens	s 12 m
Angle	120°
Optional lenses lon	g corridor, curtain lens, pet zone
Angle of the camera	50°
Range of the flash	3 m
Picture resolution	160 x 128 pixels,
	black and white
LED indication	testing and low battery
Voltage	2x lithium battery CR123 (3 V)
Lifetime of the batteries	approx. 3 years (80 photos)
Communication range	approx. 300 m (open area)
Dimensions	110 x 60 x 55 mm
Complies with	EN 50131-1,CLC/TS 50131-2-2,
	EN 50131-5-3, grade 2

The JA-84P is a wireless PIR detector with a camera and a flash. It enables you to detect human motion in the guarded area and visually confirm an alarm. The camera takes black and white pictures with a resolution of 160 x 128 pixels. If there is motion detected while set, a sequence of 4 pictures is taken. The first picture is taken without a flash and 3 following with a flash second by second. The pictures are saved in the internal memory of the detector and an archive file (JPG format) is wirelessly transmitted to the control panel. From the control panel pictures are sent by a communicator (JA-80Y, JA-82Y or JA-80V) out of the premises to a secure server, to a mobile phone, email or to the ARC. The JA-80Q module has to be installed in the JA-80Y to enable picture trans-













JA-86P

Dual-Zone PIR Motion Detector

fer. The main task of the detector is to confirm an alarm caused by a person and distinguish it from a false alarm.

Communication ba	nd	868 MHz
Coverage with basi	c lens	12 m
Angle		120°
Voltage		1x lithium battery 3.6 V AA
Lifetime of the batt	eries	approx. 3 years
		(5 min. sleep mode)
Communication rar	nge	approx. 300 m (open area)
Dimensions		180 x 60 x 55 mm
Complies with	EN 300	220, EN 50130-4, EN 55022,
		EN 60950-1

There can be several motion detectors with a camera enrolled in the system.

It is designed to detect human body movement inside buildings. Detection in two zones is more immune to moving pets. The battery-powered detector communicates via OASIS radio protocol. The expected installation height is 120 cm above the floor. It is possible to set the reaction of its activation and also the level of the immunity to false alarms. The detector has two detection zones each of which covers an angle of 120° and a distance of 12 m. The imaginary dividing line between both zones is determined by the detector installation height.



JA-88P

Outdoor Motion Detector

71 001	
Communication band	868 MHz
Voltage	3x lithium battery AA 3.6 V
Lifetime of the batteries	approx. 3 years
	(120s Save mode)
Communication range	approx. 300 m (open area)
PIR coverage	12m/85°, 94 segments
Detectable speed	0.3 to 1.5 m/s
Height of installation	2.5 to 3.0 m
Environment	IV. common outdoor
Cover	IP 55
Operating temperature	-20 to +60 °C

The JA-88P provides stable and accurate detection in outdoor severe environmental conditions. The outdoor motion PIR detector is based on a double-sensor motion detector produced by the company OPTEX. The detection range can be set in the axis of the optics from 1.4 to 12 m with a coverage angle of 85°. The JA-88P detector is fully wireless and compatible with the JA-80 system made by Jablotron.



Wireless Detectors



Mini-Size PIR Detector

JA-85P ication band 868 MHz

The JA-85P is a small-size wireless PIR sensor suitable for protecting small rooms or car interiors. It is designed for wall or ceiling installations. It uses digital signal processing to avoid false alarms. The JA-85P can also be used as a wireless detector for CA-18xx series ATHOS car alarms.

Communication ban	d 868 MHz
Voltage	1x lithium battery AA 3.6 V
Battery lifetime	approx. 3 years (sleep time 5 min.)
Communication rang	ge approx. 100 m (open area)
PIR sensor detection	angle/detection range 360°/5 m
Dimensions	88 x 46 x 27 mm
Security grade	2 (EN 50131-1, CLC/TS 50131-2-2,
	EN 50131-5-3)



Mini-Size Glass-Break Detector

JA-85B

A small-size glass-break sensor which detects window breaking. It is designed for building or car interior installations. The glass-break detector uses the analysis of air pressure variations combined with the characteristic sound of glass-breaking. It uses digital signal processing to avoid false alarms. The JA-85B can also be used as a wireless detector for CA-18xx ATHOS car alarms.

Communica	tion band	868 MHz
Voltage	lithium batt	ery type CR 14505 (AA 3,6 V)
Calculated b	attery lifetime	approx. 3 years
Communica	tion range	approx. 100 m (open area)
Detection ra	nge	9 m
Dimensions		88 x 46 x 22 mm
Security gra	de 2 (EN	N 50131-1, CLC/TS 50131-2-2,
		EN 50131-5-3)



Magnetic Door Detector & Universal Transmitter

JA-81M

It is designed to detect doors or windows opening. The door opening detector reacts to the removal of its magnet unit. It can trigger an instant or delayed intruder alarm. Unauthorized handling such as opening or removal from its location is monitored. It can also be extended by a normally closed/normally open sensor. It is also designed to detect the handling of roller blinds when connected to a CT-01. This is achieved by analyzing pulses from ratchet wheel

Communication band	868 MHz	
Voltage	1x lithium battery AA 3.6 V	
Calculated battery lifeti	ime approx. 3 years	
Communication range	approx. 300 m (open area)	
Input for external detectors		
IN2 and TMP = normally closed loops		
IN1 = normally closed or balanced loop (1k resistor)		
Dimensions	110 x 30 x 27 mm	
Security grade	2 (EN 50131-1,CLC/TS 50131-2-6,	
	EN 50131-5-3)	

movements in the CT-01. Small movements are filtered out so that wind blasts do not cause false alarms. The battery-powered detector communicates via OASIS radio protocol. **JA-81MB** – brown version of the magnetic door detector and universal transmitter.



Compact Magnetic Door Detector

JA-83M

The JA-83M offers a conveniently small size and the great door detector features. It is designed to detect doors or windows opening. The door opening detector reacts to the removal of its magnet unit. It can trigger an instant or delayed intruder alarm. Unauthorized handling such as opening or removal from its location is monitored. JA-83MB is brown version of the compact magnetic door detector.

Communication bar	d 868 MHz
Voltage	lithium battery type CR-123A (3.0V)
Calculated battery I	fetime approx. 3 years
	for max. 20 daily activations
Communication ran	ge approx. 300 m (open area)
Dimensions	75 x 31 x 23 mm
Security grade	2 (EN 50131-1, EN 50131-2-6,
	EN 50131-5-3)
Complies with	ETSI EN 300220, EN50130-4,
	EN55022, EN 60950-1

Oasis

JA-82M

"Invisible" Window-Opening Detector

Communication b	and	868 MHz
Voltage	2x lith	ium battery type CR2354 (3 V)
Battery lifetime a	oprox. 3 y	rears (max. of 5 activations/day)
Communication r	ange	approx. 200 m (open area)
Dimensions		192 x 25 x 9 mm
Security grade	2 (E	N 50131-1, CLC/TS 50131-2-6,
		EN 50131-5-3)

The JA-82M is designed for the detection of windows (door) opening. An "invisible" magnetic sensor is installed into plastic or wooden window frames and is therefore totally discreet. The detector is suitable for use with the majority of manufactured windows. Some types of metalwork is already prepared for the installation of this detector (e.g. MACO).

-k--s-

JA-80S

868 MHz Communication band 1x lithium battery AA 3.6 V Voltage Detection methods optical chamber / temperature sensor Calculated battery lifetime approx. 3 years Communication range approx. 300 m (open area) Recommended max. coverage area 50 m³ Acoustic power of the built-in siren 80 dB/m Dimensions Ø 126 mm, height 65 mm EN 54-7, EN 54-5, prEN 54-25, ETSI Complies with EN 300220, EN 50130-4, and EN 55022, EN 60950-1

Optical Smoke Detector

This smoke detector reacts to visible smoke or exceeding a critical temperature in a room caused by fire. If the concentration or temperature exceeds a pre-defined limit the detector sets off a fire alarm in the control panel and at the same time the danger is signalled by a built-in siren. The detector performs regular self-testing. The correct functioning of the detector can be checked by pressing the test button on the detector cover.



Oasis SIM HOUSE ALARM Wireless Detectors

JA-80G

Communication band	868 MHz
Voltage	230 V, 50 Hz, 2 W
Communication range	approx. 200 m (open area)
Gas detection	hot platinum filament
Coverage area	50 m ³
Sensitivity	optional 10 or 20% LEL
Relay output	dry relay switchover contact
	max. 5 A/230 V AC
Acoustic power of the b	uilt-in siren 94 dB/0.3 m
Dimensions	100 x 73 x 39 mm
Complies with	EN 61779-1,4, ETSI EN 300220,
Ef	N 60950, EN 50130-4, EN 55022

Gas-Leak Detector

The JA-80G gas-leak detector is activated by combustive gases or fume leakages (Natural gas, Methane, Propane, Butane, Acetylene, etc). When activated the detector sets off the fire alarm and warns by a built-in siren. Its relay output can be used for example to shut down the gas inlet by means of a suitable electric gas valve. The detector performs regular self-testing.



Invisible enemy

One of the biggest hidden dangers in your house is fire and gas leakage. Do you like to sit around the fire place or do you use gas for heating? Then be careful and use fire and gas leakage detectors for your peace and safety. The fire can be stopped before getting too huge and the gas can be stopped the same way.

Fire can break out even during the night.

So sleep calmly as the detectors never do.



Wireless Remote Controls



Key Fob RC-86

The RC-86 is a component of Jablotron's Oasis 8x series alarm systems. It is designed to remotely control setting/unsetting, trigger panic alarms, and control other appliances. The big advantage is the possibility of configuring it partly or completely to 433 MHz (JA-60 systems, UC-216, UC-222 receivers etc). Then just using

Communication band	868 MHz / 433 MHz
Voltage	alkaline battery type L1016 (6 V)
Calculated battery life	time approx. 2 years
Communication range	approx. 30 m (open area)
Dimensions	52 x 18 x 12 mm
Complies with	ETSI EN 300220, EN 55022,
EN 5	50134-2, EN 50130-4, EN 60950-1

one key fob it is possible to operate 2 different systems on 434 and 868 MHz. A two button version of the case is also available. The user can independently control other devices, e.g. control panels and garage doors or the partial arming mode of the control panel. The key fob provides a useful button locking function. An easy procedure allows you to block the key fob from reacting to any buttons being pressed. Pressing two buttons simultaneously causes a PANIC alarm in the control panel.



Emergency Button

The emergency button can remotely activate the emergency alarm or operate different devices. It is used mainly for the personal calling for help. The button can be worn like a wrist watch or around the neck on a cord. It is powered by battery.

Communication band	d 868 MHz
Voltage	lithium battery type CR 2032 (3 V)
Lifetime of batteries	approx. 3 years (1 activation a day)
Communication rang	ge to 50 m (open area)
Environment	saved outside
Detection covering	IP 44
Working temperature	e -25 to +50 °C
Dimensions	80 x 28 x 15 mm

RC-87

RC-88

RC-89

RC-85



Wall Button

The RC-88 is mainly used as a wireless panic or emergency button in the JA-80 system. It is designed to be a remote control for setting/unsetting an alarm system or remotely controlling other appliances. It provides tamper contacts and monitors the voltage of its battery. The system reaction to button activation is optional. The basic reaction is

Communication band	868 MHz	
Voltage lithium battery type CR14250SL (1/2 AA 3,6 V)		
Calculated battery lifetime approx. 3 years		
(depending on the setting and activation frequency)		
Communication range	approx. 300 m (open area)	
Dimensions 80 x 80 x 29 mm		
Security grade	2 (EN 50131-1, EN 50131-5-3)	

a panic alarm or setting/unsetting the system (selectable). Other reactions can be chosen in control panel service mode.



Doorbell Button

The RC-89 works mainly as a doorbell button with a JA-80L siren. Up to 8 RC-89 units can be enrolled to one JA-80L, every door button with its own melody for easy identification. The RC-89 can be enrolled to the control panel as a hidden panic button or to AC and UC receivers to operate their relays.

868 MHz
alkaline battery type L1016 (6 V)
time 2 years
approx. 50 m (open area)
external, protected
IP 41
re -25 to +50 °C
80 x 28 x 15 mm
ith ETSI EN 300220, EN 55022,
I 50130-4, EN 50134-2, EN 60950



Remote Control

This module is designed for car installation and to control devices (for example garage doors, parking entrance gates). It is powered by 12 V or 24 V from the car. It can also be used for panic alarm transmission from a car to an Oasis home security system.

868 MHz
12 - 24 V DC \pm 30 %
0/20 mA (only during activation)
50 m (open area)
84 x 53 x 25 mm

and Oasis Relay Receivers

UC-82

Output Module

~ ~ ~ ~	
Communication ban	d 868 MHz
Voltage	10 - 14 V DC
ap	oprox. 20 mA stand by consumption
Communication range	ge
	with JA-80 detectors approx. 300 m
with I	RC-8x remote controls approx. 50 m
Relays output load	max. 2 A/24 V DC or 2 A/120 V AC
Low bat. output	max. 100 mA/24 V
TMP output	max. 100 mA/24 V
Coding	digital floating code
Dimensions	76 x 110 x 33 mm
This product complie	es with ETSI EN 300220,
	ETS 300683, and EN 60950

The module is able to communicate with JA-8x series control panels, wireless detectors and RC-8x remote controls. In combination with JA-8x control panels its output state copies the control panel programmable outputs. The output relay can be operated in various modes (according to the enrolled device): 1s impulse, 2min. impulse, toggling on/off... The receiver can also signal the panic state of an enrolled device, tampering and a low battery. The UC-82 can be used for the interfacing of wireless detectors to the wired inputs of non-Jablotron control panels. The UC-82 has its own housing tamper.



AC-82

Communication band 868 MHz 230 V AC, 50 Hz Voltage Input power approx. 1 W Communication range with JA-80 detectors approx. 300 m with RC-8x remote controls approx. 50 m Contact relay load max. 2.5 A/250 V AC total Safety fuse max. 5 A Coding digital floating code 76 x 110 x 33 mm (antenna 35 mm) **Dimensions** This product complies with ETSI EN 300220, ETS 300683, and EN 60950

Universal Receiver

This receiver is able to communicate with JA-8x control panels, wireless detectors, TP-8x wireless thermostats and RC-8x remote controls. It is powered by 230 V AC and has two output relays. In combination with JA-8x control panels its output state copies the control panel programmable outputs. Connection with JA-80 detectors enables you to automate some operations in your premises such as turning on a light by activating a detector, controlling ventilation etc. The output relay can be operated in several modes (according to the type of enrolled detec-





tor): 1s impulse, 2min. impulse, toggling on/off... The receiver can also signal the panic state of enrolled devices and tamper activation. Thanks to the highly-rated relay output contacts it is suitable for house automation e.g. light switching, ventilation and other devices.

AC-88

Communication band	868 MHz
Voltage	230 V/50 Hz, safety class II
Consumption	approx 1 W
Contact relay load	resistive max.16 A/250 V AC
	inductive max. 8 A/250 V AC
Enrolled devices	up to 8
Environment	II. indoor general (-10 to +40 °C)
Dimensions	64 x 91 x 45 mm

Smart Wireless Socket

ligent socket switching mains appliances (230V/50Hz/16A) such as boilers, electrical heaters, lighting, ventilation etc. The internal mains relay can be controlled by the unit's own switch, Oasis RC-8x remote controls, JA-8x detectors, TP-8x wireless thermostats, and the wireless PG output signals from the JA-8xK

The AC-88 is a wirelessly controllable intel-

control panels, GD-04 David units and EYE-02 security cameras (8 wireless control channels). The unit can toggle its output, or switch on for a given time (1 minute to 24 hours). The AC-88 also has a built in transmitter, by which a chain of slave AC-88s or other Oasis system devices (AC-82, UC-82, GD-04R wireless relays or JA-8xK control panels with JA-82R radio modules) can be formed so that the status of the master AC-88 can be copied by all other enrolled devices.

Wireless Thermostats



Programmable Indoor Thermostat

The TP-83 is a programmable home thermostat with a weekly program. It is used for comfortable and saving temperature regulation. The device is capable of recognizing warm-up persistence characteristics (within 2 days) and will adjust the settings accordingly so that a high level of operational comfort is achieved. It is not necessary to find out how early the heating should start in order to get to a comfortable temperature at the desired time. The required timing is configured automatically. The thermostat is set and programmed by the turning knob. It communicates wirelessly with the receiving unit so the installation of the thermostat is really easy. The thermo-

Communication band	868 MHz	
Voltage	1x alkaline battery AA 1.5 V	
Lifetime of batteries	approx. 1 year	
Regulative temperature ra	nge +6 to +40 °C	
Temperature regulation ac	curacy settable in steps	
	± 0.1 ; ± 0.2 and ± 0.5 °C	
The anti-freeze guard switches on the heater when		
the temperature sinks to 6 °C (settable +6 to +40 °C)		
The freeze warning (Panic) is sent when		
the temperature sinks to	3 °C (settable -9 to +10 °C)	
The fire warning is sent w	hen the temperature	
is higher than 6	0 °C (settable +50 to +70 °C)	
Communication range	approx. 100 m (open area)	
Dimensions	66 x 90 x 22 mm	

TP-83

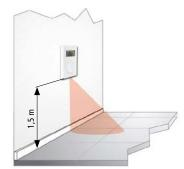
stat can be also combined with the Oasis system. Then a user can remotely switch on / off the heating system (using mobile phone, internet...), the heating system can be also blocked in the case of open windows or the user can receive a report about heater malfunction and the danger of freezing. When the temperature declines below 3 °C (settable) a warning SMS is sent - Panic, and when there is a temperature higher than 60 °C (settable) it informs about the danger of fire. If the heating is switched off remotely the thermostat still detects the anti-freeze temperature and switches on the heating when 6 °C is reached (settable). The thermostat is compatible with the receivers AC-83 and AC-82 or the AC-8014 multi channel receiver. The TP-82 is the version without a weekly program.

Programmable Indoor Thermostat with IR Floor Sensor TP-83IR



The TP-83IR is a wireless indoor thermostat with a programmable weekly heating schedule. It is designed for indoor temperature regulation which balances economy with comfort. The device is capable of recognizing warm-up persistence characteristics (within 2 days) and will adjust the settings accordingly so that a high level of operational comfort is achieved. You need not find out how early the heating should start in order to get to a comfortable temperature at the desired time. The required timing is configured automatically. The thermostat is equipped with an IR sensor. This is especially suitable for under-floor heating control - using

Communication band	868 MHz	
Voltage	1x alkaline battery AA 1.5 V	
Lifetime of batteries	approx. 1 year	
Regulative temperature r	range +6 to +40 °C	
Temperature regulation a	accuracy settable in steps	
	±0.1; ±0.2 and ±0.5 °C	
Freeze alarm (panic transmission) temperature threshold		
$<$ AL Lo, configurable from -9 $^{\circ}$ C to +20 $^{\circ}$ C		
Fire alarm temperature threshold > AL Hi,		
config	gurable from +30 °C to +70 °C	
Communication range	approx. 100 m (open area)	
Dimensions	66 x 90 x 22 mm	
Complies with	ETSI EN 300220, EN50130-4,	
	EN55022, EN 60950-1	



the IR- measured temperature floor heating regulation can be performed with higher precision and allows for a comfortable floor temperature with no additional risk of damaging the floor. The thermostat is compatible with AC-82, AC-83 and AC-8014 receivers.

Temperature adjustment can be performed by simply turning the setting knob. When combined with an Oasis wireless security system (Jablotron), then it is possible to switch the heating ON and OFF remotely (by mobile phone, remote control or Internet), disabling the heating when windows are open or inform the user about heating faults and frost or fire threats.

Oasis

AC-83

Communication band 868 MHz Voltage 230 V AC, 50 Hz Wattage approx. 1 W Load of relays contacts max. 2.5A /250 V in total Communication range with thermostats TP–8x approx. 100 m (open area) Dimensions 76 x 110 x 33 mm (antenna 35 mm)

Universal Receiver

The AC-83 is a two-channel receiver communicating with detectors in the JA-80 Oasis system. The receiver is powered by 230 V AC. It can independently operate two heating circuits (relay X and Y) as a receiver for TP-8x wireless thermostats. The third output is used for a circulating pump and is closed when the X relay or Y relay

Dimensions 76 x 110 x 33 mm (antenna 35 mm)

Solven The Statis The Statis The third output is used for a circulating pump and is closed when the X relay or Y relay is closed as well. All three relays can be activated automatically every 7 days for 6 minutes when the thermostat is enrolled to the receiver – the so-called cleaning function. The pump is protected against blocking-up this way mostly during the summer months. The thermostat can be combined with a PG output of a control panel for operating the heating system remotely e.g. via SMS messages. The heater can be blocked automatically when a window is open, if the thermostat for operating with an output is combined with door/window opening detectors or remote



AC-8014

Communication band	868 MHz
Voltage	230 V, 50 Hz
Stand-by consumption	0.05 A (non-working) max. 0.2 A
Maximum power	1.7 A
Load of output relay	max. 10 A/230 V
Output voltage 1-14 ar	nd terminal COM 24 V DC
Output load 1-14	max. 0.4 A on output
(power in total for 1	-14 cannot be higher then 1,7 A)
Communication range	with thermostats TP–8x
	approx. 100 m (open area)
Dimensions	258 x 214 x 77 mm

Multi Channel Receiver

The AC-8014 is a fourteen channel receiver. It cooperates with TP-8x thermostats, wireless detectors of the system JA-80 and RC-8x controllers and also enables the connection of TP-87 bus thermostats. It operates with individual circuits of a multi circuit heating system when used with wireless thermostats. The receiver can also operate with the electro-valves of a floor heater, electro-heating system contactor etc. The receiver offers fourteen outputs switched by power transistors. The status of all the outputs is signalled by



Oasis

Wireless
Thermostats

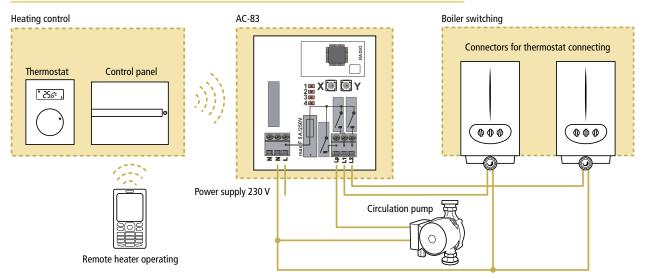
LED. It also has a relay output for operating a circulating pump. The output is closed when one of the fourteen (1-14) outputs is closed as well. The receiver also has a cleaning function for a pump which activates the relay every 7 days for 6 minutes. The activation of the heating system protects against dust settling and blocking-up the pump mainly during the summer months. A special feature is the MODE channel, which can be operated by programmable outputs of the control panel or by remote controller. The whole heating system can be remotely switched on/off through the MODE channel, but the anti-freeze mode is still on and starts heating when the temperature drops below 6 °C.

controllers. Even when the heating system is switched off remotely, the thermostat keeps the temperature above

6 °C through the AC-83. The AC-82 is a version with two outputs without a relay for operating a pump.

AC-83

Diagram of a controlled heating system



Wireless House Alarm



Control Panel

The JA-63KR control panel is a hybrid system with 4 hard-wired and 16 wireless zones (2 wireless detectors can be enrolled to one zone). The control panel is also produced in a JA-63K version which offers only 4 hard-wired zones. Both versions are compatible with the GSM communicator JA-60GSM and the PSTN line communicator JA-65X. The control panel has a built in power supply and also enables the placing of a 12 V battery up to 2.2 Ah. Programming of both control panels is possible from the bus keypads, through direct connection

to a PC with ComLink software, remotely with the use of the modem function of the JA-65X communicator or through the JA-60GSM communicator with the internet application on www.GSMLink.cz. The protection of wireless communication is performed by floating code

Communication band	433 MHz
Number of hard-wire	d zones 4 programmable
Number of wireless z	ones (detectors) 16 (32)
Switching off an outp	out zones constant or temporary
Number of subsystem	s 2 with common section,
ир	to 16 subordinated control panels
Number of controllers	8 (key fobs or keypads)
Operating codes	14 + 1 user codes, service one
Events memory	127 events with time and date
Voltage	230 V, 50 Hz
Back up battery	12 V, 1.3 Ah or 2.6 Ah
Back up power outpu	it 12 V, 400 mA constant,
	temporary up to 1,2 A
External siren output	12 V, 1 A
Alarm relay output	max. 60 V/1 A
Classification accordi	ng EN 50131-1 grade 2
Attest NBU	category D
Dimensions 258	x 214 x 77 mm (antenna 160 mm)

JA-63KR PROFI

digital data transmission between components and the control panel. The control panel also checks periodically the connection with its detectors and the jamming of the communication radio frequency. The system can be split into two independent subsystems and enable you to enrol another control panel. The hard-wired zones can be also set as opening ones, simple or double-balanced. The control panel is operated by bus keypads or wireless ones, by remote controllers or remotely by mobile phone as well. All the events are saved in the internal memory. The system has its own possibilities for the automation of the premises – programmable outputs remotely operated, wireless relays etc. The control panel can also be supplied a with built in PSTN line communicator (JA-63KRX), GSM communicator (JA-63KRG) or in the basic JK-05 kit with a JA-60F wireless keypad, a UC-260, internal siren JA-60P and N detectors, an RC-44 remote controller and an RC-28 wireless door bell button.

Control Panel

A modular control panel in a metal housing with a built-in power supply which can be extended by up to two JA-65H hard-wired modules, a JA-65R radio module or a JA-65X or JA-60GSM communicator. There is the space for the back up battery (up to 7 Ah) in the housing. Doing your own installation is very fast, and when wireless detectors are used, also with minimum interference to the interior. The setting can be done very comfortably by a connected PC or remotely via a PSTN line or the Internet (according to the communicator used). Another control panel can be enrolled as a subsystem to the one used, not just 16 detectors. The hard-wired zones can be set as simple or double-balanced, or as opening ones. Even the reaction of each zone can be set. The control

JA-65K MAESTRO

Communication band	433 MHz
Number of hard-wired	zones up to 16 programmable
Number of wireless zon	es (detectors) 16
Number of controllers	8 (key fobs or keypads)
Zone bypassing	constant or temporary
Number of sections	2 with a common section
Operating codes	14 + 1 user codes, service one
Events memory	127 events with time and date
Voltage	230 V, 50 Hz
Back up battery	12 V, 1.3 Ah to 7 Ah
Back up power output	12 V, 0,7 A constant,
	temporary up to 1,2 A
External siren output	12 V, 1 A
Alarm relay output	max. 60 V/1 A
Classification according	EN 50131-1 grade 2
Attest NBU	category D
Dimensions 275	x 295 x 85 mm (antenna 160 mm)
Difficultions 273	X 255 X 65 mm (antenna 166 mm)

panel is controlled by remote controllers, keypads, remotely via a phone or by the Internet. The important events in the system are stored in the internal memory. Guarding different parts of the premises separately is solved by splitting the system into two sections with a common section.

JA-60 PROFI 433 MHz

JA-65H

Hard-Wired Output Module

This module provides terminals for the connection of 8 hard-wired zones. The triggering mode (NC, EOL resistor or double EOL resistor) and type of reaction is programmed in the control panel. Two JA-65H modules can be connected into one JA-65 control panel.



JA-65R Radio Module

The JA-65R module enables you to enroll wireless detectors, keypads, remote controls, sirens and UC receiving modules compatible with JA-60 systems. The JA-65R module has two-way communication at a frequency of 433 MHz. It is equipped with a thin-rod antenna and also with a connector for connecting an external antenna (recommended types: AN-01, AN-02, AN-03).



JA-60GSM

GSM Communicator

GSM bands 900/1800 MHz

Number of phone numbers for communication 8

AUX output dry contact

max. 60 V/100 mA

GPRS modem connector for connecting a PC to the internet

Simulated phone line output

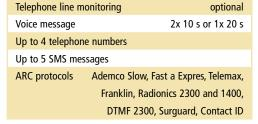
The JA-60GSM communicator is not only the means for communication from the security system, but it also extends the function of the system with its own features. It is compatible with all the control panels of the system of the JA-6x series. The JA-60GSM transmits data to

the ARC through the voice channel in DTMF protocol, in data format via GPRS or data SMS. It provides the user with the possibility to transmit all the selected events by SMS or a phone call to up to 8 phone numbers. It also enables remote access to the control panel via www.GSMLink.cz for the programming, operating and monitoring of the system. It also offers a modem output for the internet connection of a PC. Remote operating and setting is also possible via SMS messages and a phone call through DTMF commands. In that mode, the phone keypad has the same function as a system keypad. The JA-60GSM enables remote operation with up to 3 independent devices. The communicator also provides a simulated PSTN line output, to which a regular phone (best with an SMS keypad) can be connected.



JA-65X

Digital Communicator



The JA-65X is a combination of voice and data telephone communicator compatible with all control panels of the JA-6x series. It also serves as a modem for remote access to a control panel via a landline from a PC running ComLink software. A choice of communication protocols is available for connecting the system to ARCs

and so the JA-65X is able to communicate with practically all types of ARC. As a voice communicator it is able to send 2 voice messages that can be transmitted to up to 4 telephone numbers. And via the SMS server, five types of system SMS messages can be sent via a standard telephone line (alarm, fire, panic, fault). A built-in surge arrestor protects the communicator.



Haven't you forgotten something?

Don't leave personal and property security until it's too late. If you have decided to do something about it now when your house is already finished and access to mains wiring is limited, don't worry.

Our wireless alarm systems are designed for people in your situation, professional installations prevent the interior getting messy or damaged.





JA-60 System Keypads



Wireless LED Keypad

The keypad is designed for the wireless programming and operating of JA-6x series systems. The JA-60F keypad uses two-way radio communication with the control panel. The LED indicators can be covered by a hinged cover.

indicators can be covered by a hinged cover. The display, LEDs and built-in acoustic sounder indicate the control panel status. The keypad includes 4 buttons for fast setting/unsetting, the control of the programmable outputs and

Voltage		4x 1.5 V AAA batteries
Power adapter		DE01-12
Calculated battery	lifetime	1 year
Communication ra	nge	max. 80 m (open area)
Extended commun	nication range	external antenna
		AN-01A
Security grade		2 (EN 50131-1)
Certificate from N	BU	category D
Dimensions	140 x 80 x 26	5 mm + antenna 80 mm

JA-60F

JA-60E

JA-63F

JA-63E

enabling silent tampering. Due to battery energy saving, the keypad goes into sleep mode after 10 seconds. This can be ended any time by pressing a button or by opening the cover. Sleep mode can be suppressed by adding a DE01/12 power adapter. For a longer working range an optional external antenna, type AN-01A, can be used.



System Keypad

The JA-60E is a system keypad for operating and programming JA-60x series control panels. The keypad can be used to operate and program the system. The alarm system's status is indicated by the LED indicators, the built-in display and built-in buzzer. The keypad also includes four

Current consumption	approx. 40 mA
Data cable length	type CT-04 max. 10 m
Twisted pairs (SYKFY)	max. 100 m
Security grade	2 (EN 50131-1)
Certificate from NBU	category D
Dimensions	140 x 80 x 26 mm

buttons for fast setting, partial unsetting, activating the programmable outputs and the activation of silent alarms. The keypad is connected to the control panel by a 4-wire cable. Several JA-60E keypads can be connected to the control panels so that the security system can be operated from more places. The JA-60E can be used together with the JA-60U modem to remotely operate the control panel via a telephone line.



Wireless LED Keypad

The JA-63F keypad is used to operate the JA-63 and JA-65 control panels. The keypad has illuminated operating keys, LED display and built-in acoustic signaller. It offers transparent information about the system status. The communication with a control panel is done wirelessly. The keypad has one input which is used for the door contact. The sabotage alarm is triggered when

Voltage	4x alkaline battery AAA 1.5 V
Power adapter (optional)	12 V DC/100 mA
Battery lifetime	approx. 1 year
Communication range	approx. 80 m (open area)
Door opening detector in	out IN = opening loop
Range extension	external antenna AN-01A
Classification according E	N 50131-1 grade 2
Dimensions	125 x 145 x 30 mm

there is any unwanted manipulation of the keypad (opening or removing from the installation). The number of unauthorised code-entering attempts is also tracked. The regular auto-test is done by the keypad and its status is reported to the system (possible lost communication is also detected).



Digital Bus Wired Keypad

The JA-63E keypad is designed to control and program alarm systems of Jablotron's JA-6x series. The keypad is equipped with backlit keys, built-in LED signalling, acoustic signalling, and a display. It conveys information about the system status in a convenient way. The keypad communicates via the control panel digital bus. You can connect the keypad to the control panel via an RJ cable or via a standard communication

Current consumption	approx. 25 mA
Connection	with a cable to the JA-6x
	digital bus connector
Connecting cable	4 core cable with RJ connectors
(4/4 1:1) or ordinary telephone cable (terminals)	
Length of the inlet cab	le max. 100 m
	when a paired cable is used
Complies with	EN 50131-1 grade 2
Dimensions	125 x 145 x 30 mm

cable connected to terminals. Multiple JA-63E keypads can be connected to a single control panel. Undesirable mishandling of the keypad (like opening its housing) will trigger tamper signalling. In addition, the number of attempts to enter an access code is checked not to exceed a given limit.

and Remote Controls

RC-22

Communication band	433 MHz
Voltage	6 V battery (L1016)
Calculated battery lifetime	approx. 1 year
Communication range	100 m (open area)
Dimensions	80 x 80 x 15 mm
Complies with	EN ETSI 300220, ETS 300683
	and EN 50134

Wireless Remote Control

A large-size wireless remote control mainly designed as a panic or emergency button for JA-6x series alarm systems. It can also be used for the extension of the functionality of a security system such as automation and the wireless control of appliances. The RC-22 sends out two different commands by pressing either the A or B buttons.



RC-28

433 MHz
6 V battery (L1016)
approx. 1 year
max. 50 m (open area)
80 x 28 x 15 mm

Wireless Door Bell Button

The RC-28 remote control is a single-channel transmitter that is used with the UC-260 acoustic indicator as a wireless doorbell button. It can also be used with up to 8 other sounders where each one has a different melody for easy identification. The button is compatible with other UC-2xx relay receivers.

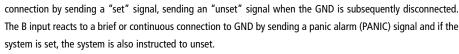


RC-60

ınd	433 MHz
	2x 1.5 V AAA batteries
lifetime	approx. 1 year
ige	max. 100 m (open area)
operation	2 unbalanced
	testing and low battery
	2 (EN 50131-1)
3U	category D
110 x 30 x	27 mm + antenna 40 mm
II, gener	al interior (-10 to +40 °C)

Remote Control

The RC-60 is used to convert wired signals to wireless signals which it sends to JA-6x wireless systems. It enables connection to a wired external controller, such as an access system, card or chip reader, electrical lock etc. The RC-60 remote control is protected by a tamper sensor. It has two inputs that can be used in two operating modes. In the first mode, one input is used for setting and the other for unsetting. In the second mode the A input reacts to a GND







RC-86 Key Fob

Communication band	868 MHz/433 MHz
Voltage	alkaline battery type L1016 (6 V)
Calculated battery lifet	ime approx. 2 years
Communication range	approx. 30 m (open area)
Dimensions	52 x 18 x 12 mm
Complies with	ETSI EN 300220, EN 55022,
EN 5	0134-2. EN 50130-4. EN 60950-1

The RC-86 is designed for wirelessly operating Jablotron systems. It controls setting/unsetting, triggers panic alarms, and controls other appliances. The big advantage is the possibility of configuring it partly or completely to 868 MHz (Jablotron's Oasis 8x series, etc). Then just by one key fob it is possible to operate 2 different

systems on 433 and 868 MHz. A two button version of the case is also available. The user can independently control other devices, e.g. control panels and garage doors or the partial arming mode of the control panel. The key fob provides a useful button locking function. An easy procedure allows you to block the key fob from reacting to any buttons being pressed. Pressing two buttons simultaneously causes a PANIC alarm in the control panel.



Wireless Detectors



Wireless PIR Detector

The JA-60P is an intruder detector designed to detect human body movement in a protected area. It is used mainly for a premises with many entrances. The reaction of the system to invasion of its space is either instant or delayed. Built-in tamper sensors protect against unauthorized opening or removal from its location. The detector performs regular auto-testing and reports its condition regularly to the system for full supervision. The standard lens can be replaced

by a corridor lens, curtain lens or pet lens.

Communication band	433 MHz
Voltage	2x 1.5 V AAA batteries
Calculated battery lifet	ime approx. 1 year
Communication range	max. 100 m (open area)
Detection method	dual PIR with digital processing
Coverage	12 m, 120°
Optional lenses	corridor, horizontal
	and vertical curtain, pet lens
LED indication	testing and low battery
Security grade	2 (EN 50131-1)
Certificate from NBU	category D
Dimensions	70 x 90 x 65 mm

JA-60P

JA-60N

JA-60B



Wireless Magnetic Door Detector

The JA-60N magnetic door detector is equipped with a magnet. It is designed mainly for signal-ling door and window opening. It can trigger an instant or delayed intruder alarm. Inputs for external sensors or magnets are available. Any unauthorized manipulation of the detector such as opening or removing it from its location is reported. The detector does regular self-testing and reports its condition regularly to the system for full supervision. JA-60NB is a brown version of the magnetic door detector.

Communication b	and	433 MHz
Voltage		2x 1.5 V AAA batteries
Calculated batter	y lifetime	approx. 1 year
Communication ra	inge	max. 100 m (open area)
Inner sensor		2 magnetic contacts
External sensor in	puts	input and tamper,
		ballanced/unballanced
LED indication		testing and low battery
Security grade		2 (EN 50131-1)
Certificate from N	IBU	category D
Dimensions	110 x 30 x	27 mm + antenna 40 mm



Wireless Glass-Break Detector

The JA-60B is an acoustic glass-break detector that provides easy and reliable protection against robbery. One sensor covers an entire room regardless of the number of windows. A dual-technology detection method (air pressure and sound analysis) is combined with digital processing to guarantee high sensitivity to glass-breaking. Any unauthorized manipulation of the detector such as opening, removing it from its location etc is reported. The detector regularly

Communication band	433 MHz
Voltage	2x 1.5 V AAA batteries
Calculated battery lifeti	ime approx. 1 year
Communication range	max. 100 m (open area)
Built-in sensor	dual-technology acoustic sensor
Detection rage	max. 9 m
LED indication	testing and low battery
Security grade	2 (EN 50131-1)
Certificate from NBU	category D
Dimensions 55	x 75 x 22 mm + antenna 40 mm

monitors its functioning, battery state and self-testing to maintain a solid connection to the control panel.

JA-63S

Communication band 433 MHz optical chamber/heat detector Detection method 85 dB/m Acoustic signalling for siren Recommended max. working range 50 m³ **Indicatory LED** automatic test, low battery, alarm Voltage 1x 1.5 V AAA **Battery lifetime** approx. 2 years Radio communication range approx. 100 m (open area) Dimensions Ø 126 mm, high 65 mm EN 14 604, A2 EN 54-5, Complies with EN 50130-4, EN 55022

Smoke Detectors

The smoke detector reacts to the presence of burning products and to temperature increases in the room caused by a fire. If the concentration of the burning products or temperature is above the limit, it triggers a fire alarm on the control panel together with optical and acoustic signalling of the danger by built-in siren. The auto test of its functions, battery state and connection with the control panel is done continuously by the detector. The proper function of the detector can be also checked by pressing the test button on the detector's housing. The optical detector is not suitable for a dusty area.



JA-60G

Communication ba	nd 433 MHz
Voltage	230 V, 50 Hz, approx. 2 W
Communication ran	ge 50 m (open area)
Detection method	hot fiber sensor
Relay output	switch-over contact max. 230 V/5 A
Sensitivity	selectable, 10 or 20% LEL
Area covered	50 m²
Built-in sounder	94 dB/0.3 m
Dimensions	100 x 73 x 39 mm
Complies with	EN 60335-1

Wireless Gas-Leak Detector

The JA-60G reacts to all combustible gases (natural gas, city gas, propane, butane, methane, hydrogen etc). If activated a fire alarm is signaled and a built-in siren sounds. It has an output relay to operate, for example, an electric valve installed in a gas supply inlet. The detector is regularly supervised and checks the radio connection.



JA-60IR

Communication ban	d 433 MHz
Voltage	3.6 V/19 Ah – 2x lithium batteries
Calculated battery li	fetime 3 years
Communication rang	ge max. 100 m (open area)
Operating range	max. 5 m
Number of beams	4 (3 + 1 synchronizing beam)
Reaction to interrupted beams select	
Security grade	2 (EN 50131-1)
Environment class	IV. Outdoor general -25 to +60 °C

Wireless IR Barrier System

The JA-60IR wireless outdoor IR barrier system is an optical four-beam barrier detecting beam interruption between the transmitter and receiver. The maximum distance between the transmitter and receiver is 5 meters. The JA-60IR is suitable for securing balconies, terraces, door frames, door entrances.



Prof GSM WIRELESS ALARY Wireless Detectors

JA-60V

Wireless Outdoor PIR Motion Detector

Communication band	433 MHz
Voltage	2x 1.5 V AAA batteries
Calculated battery lifetime	about 1 year
Communication range	max. 100 m (open area)
Detection characteristics	90°/max. 12 m
Mounting height	0.8 to 1.2 m
Complies with	IV. Exterior general
Enclosure protection	IP 54
Dimensions	198 x 80 x 108 mm
Security grade	2 (EN 50131-1)

The wireless outdoor PIR motion detector has double-lobed detection patterns and is made by OPTEX. It enables you to set a detection range of 1.4 to 12 m, with a 90° viewing angle. Because of being battery powered, the detector does not need any cable connections. The JA-60V is compatible with wireless systems of the JA-6x series.



Wireless Sirens



Wireless Outdoor Siren

The JA-63A wireless back-up siren is designed for wireless communication with radio-enabled control panels of the JA-6x series. The siren provides acoustic signalling when the property has been intruded. It also signals the system set/unset status and signals the setting and unsetting of the system being carried out. Built-in tamper sensors trigger an alarm if there is any attempt to tamper with the siren. Communication with the control panel is two-way. The siren provides regular control of functionality, back-up battery status and testing the radio connection. For a longer communication range, an optional AN-01A external antenna can be used.

Communication band	433 MHz
Voltage	230 V, 50 Hz (adapter included)
Backup battery	6 V, 1.3 Ah (included)
Siren	piezoelectric, 109 dB
Acoustic signalling	in accordance with
	control panel settings
Strobe light timer	60 minutes
Communication range	max. 100 m (open area)
Optional extended rang	e AN-01A external antenna
	available
Security grade	2 (EN 50131-1)

Certificate from NBU

Working environment

Dimensions

JA-63A

category D

class IV.

2 (EN60950)

230 x 158 x 75 mm

outdoor use, -25 to +60 °C;

UC-260 / UC-261




Wireless Indoor Siren

The UC-260 wireless acoustic indicator is powered directly from 230 V AC and is used as a high-volume indoor alarm siren for JA-6x series alarm systems. It can also indicate entrance/exit delays. Another function is the acoustic signalling of triggered detectors (for example when someone enters the property, i.e. a chime function). With the RC-28 or RC-22 buttons the indicator can also be used as a wireless

	00 200 . 00 20 .	
Communication ba	nd 433 MHz	
Voltage	230 V, 50 Hz, 1.5 W	
Siren	piezoelectric, 100 dB	
Doorbell & Chime	8 melodies available	
Compatible with	JA-6x series control panels,	
RC-xx series remote controls, JA-60 detectors		
Communication range max. 100 m (open are		
Dimensions	90 x 65 x 45 mm + antenna 40 mm	

doorbell. Selectable melody sounds can also be made, when enrolled wireless detectors are triggered. The UC-260 can be also used as a wireless mini-alarm. The UC-261 acoustic indicator communicates wirelessly with the control panel (two way communication). It signals tampering when the siren is unplugged from the mains. This version has no mini-alarm mode. All other functions are identical to the UC-260.

Security grade



Going wireless is the way ahead.

Have you got no pre-installed wires in the walls but would like to control devices in your house remotely and easily? Do you really hate getting stuck in the rain while opening your garage door? Go wireless, and you'll be able to control practically anything you want, easily and conveniently.

and Wireless Relay Modules

UC-216

Communication band 433 MHz 12 - 24 V DC Voltage Power consumption approx. 10 mA, max. 45 mA Communication range - with detectors up to 100 m - with remote controls up to 30 m Max number of detectors/remote controls 8/20 Alarm output (X) max. 1 A/120 V Tamper output (Y) max. 1 A/120 V Low battery indication (OUT) transistor output 0.2 A/12 V digital floating code **Dimensions** 100 x 73 x 25 mm (antenna 86 mm)

Universal Receiver

The receiver is able to communicate with JA-6x control panels, JA-6x wireless detectors and RC-xx remote controls. When combined with JA-6x control panels, its output relays copy the programmable outputs of the control panel. The UC-216 allows you to assign wireless detectors to the wired inputs of the non-Jablotron control panels. The receiver can indicate the alarm status of a detector, tamper activations, low battery states and even communication loss. The receiver can also work with RC-xx remote controls to control an output relay in various modes: pulse, latch, on/off or garage door mode.



UC-222

Communication b	and	433 MHz
Voltage	2	30 V AC, 50 Hz
Power consumption	on 1 V	'A, 1.8 VA relay
Communication range		
- with detectors		up to 100 m
- with remote con	trols	up to 30 m
Max number of de	etectors/remote controls	8/30
Output relay	dry switc	h-over contact,
	fuse	ed to 6 A/250 V
Coding	digita	al floating code
Dimensions	100 x 73 x 25 mm (ar	ntenna 86 mm)
Complies with	EN 60 950, ET	SI EN 300 220,
		ETS 300 683

Universal Receiver

The receiver is able to communicate with JA-6x control panels, JA-6x wireless detectors and RC-xx remote controls. Contrary to the UC-216, it is powered by 230 V AC and its output relay can handle 5 A. When combined with JA-6x control panels, its output relays copy the programmable outputs of the control panel. Cooperation with JA-60 detectors allows you to automate some processes in the home, such as switching on the lights after detector triggering, ventilation control and so on. When used with

on/off. Thanks to the highly-rated output contact it can be widely used in home automation for turning the lights on/off, ventilation, actuators and other devices.

RC-xx remote controls it is possible to control the output relay in modes: pulse, latch and

UC-280

Communication band	433 MHz
Voltage	12 V DC
Communication range	e
- with JA-60 detector	s up to 100 m
- with remote control	s up to 30 m
Power consumption	approx. 50 mA (all relays off)
	max. 100 mA
Zone outputs	8x opto-MOS relays (100 mA/60 V)
Tamper, Fault, Battery	3x opto-MOS relays
	(100 mA/60 V)
SIR, X, & Y inputs	activated when switched to GND
Security grade	2 (EN 50131-1)
Certificate from NBU	category D
Dimensions 195	x 140 x 45 mm (antenna 155 mm)

Wireless Interface

This device is designed to extend a traditional wired security system with wireless detectors. It allows information to be received from JA-60 wireless detectors and RC-xx controls. It is possible to assign individual wireless devices to up to 8 zones. Each zone has an independent alarm status output. Information about tamper activation, failures and low battery states from the various wireless devices are combined in 3 relay outputs, the source address being indicated by LEDs. The UC-280 is also able to transmit commands for the control of a JA-63A wireless outdoor siren and UC-216 and UC-222 wireless output relay modules.





Wired Detectors



PIR Detector

JS-20 LARGO

This human-motion PIR detector is designed for house area protection. It uses multiple digital signal analysis to achieve excellent sensitivity and a high resistance to false alarms. The detector has a high immunity to intense radio-frequency fields. It is possible to change the basic lens for a long-hall version, a curtain lens or a pet lens.

Voltage	12 V DC
Power consumption (LED off)	max. 10 mA
Mounting height	2.5 m
Detection range	120°/12 m (standard lens)
Security grade	2 (EN 50131-1)
Certificate from NBU	category D
Dimensions	110 x 60 x 55 mm
Security level	EN 50131-1, grade 2



PIR & Glass-Break Detector

JS-25 COMBO

To simplify security system installation the JS-25 detector combines a PIR sensor for area protection with a glass-break detector for window protection. It has three individual outputs (glass break, PIR alarm and tamper). The detector uses multiple digital signal analysis to achieve excellent sensitivity and a high resistance to false alarms. The detector has a high immunity

Voltage	12 V DC
Power consumption (LED off)	max. 15 mA
Mounting height	2.5 m
Detection range (PIR)	120°/12 m (standard lens)
Detection range (GBS)	up to 9 m
Security grade	2 (EN 50131-1)
Certificate from NBU	category D
Dimensions	110 x 60 x 55 mm

to intense radio-frequency fields. It is possible to change the basic lens for a long- hall version, a curtain lens or a pet lens.





Glass-Break Detector

GBS-210 VIVO

The GBS-210 acoustic glass-break detector is designed to protect glassed-in areas and detects glass destruction. A dual-technology detection method is used to detect slight air pressure changes followed by broken glass noise. The detector excels in its high reaction reliability. The sensitivity of the detector can be set according to the distance and area of the protected windows. The glass-break detector is even equipped with a selectable

Voltage	12 V DC
Power consumption (LE	D off) max. 10 mA
Maximum consumption	(LED on) max. 35 mA
Output	max. 60 V/50 mA
Detection range	up to 9 m
minimum glass dimensions 0.6 x 0.6 m	
minim	um glass dimensions 0.6 x 0.6 m
Working environment	um glass dimensions 0.6 x 0.6 m (EN 50131-1) II. general indoor
	J
Working environment	(EN 50131-1) II. general indoor
Working environment Security grade	(EN 50131-1) II. general indoor 3 (EN 50131-1)

memory indication. The detector also excels in its high resistance to radio-frequency interference. It is designed for mounting on a straight surface. The **GBT-212** is the universal testing equipment to test and set up the glass break detectors made by Jablotron.



Dual-Zone PIR Motion Detector

JS-22

The detector is intended to detect human body movement in buildings. Using two sensors ensures better immunity against triggering by moving pets. The expected installation height is 120 cm above the floor. It is possible to set the reaction of its activation and also the level of the immunity to false alarms. The detector has two detection zones each of which covers an angle

Voltage	12 V DC
Power consumption (LED	off) max. 3 mA
Maximum consumption (I	LED on) max. 7 mA
Mounting height	1.2 m above the floor
PIR output impulse length	1 3 s
Dimensions	180 x 60 x 55 mm
Complies with	ETSI EN 300220, EN 50130-4,
	EN 55022, EN 60950-1

of 120° and a distance of 12 m. The imaginary dividing line between both zones is determined by the detector installation height.

Wired Detectors

SD-280

Voltage 9 - 15 V DC Smoke detection optical, light dispersion m = 0.11 - 0.13 dB/mSmoke sensor sensitivity pursuant to EN 14 604 Temperature detection A2 class pursuant to EN 54-5 +60 °C to + 70 °C Fire-alarm temperature signalization optical Low battery min. 85 dB/3 m Acoustic signalling Dimensions Ø 126 mm, heigh 65 mm Complies with EN 14 604, A2 EN 54-5, EN 50130-4, EN 55022

Optical Fire Detector

This device is designed to detect the presence of fire inside residential or commercial buildings. The detector has a built-in local warning siren with an optical memory of the alarm. It combines an optical smoke sensor with a heat sensor which can react to the inadequate rise of the temperature in the room. The detector has selectable alarm triggering conditions (smoke or heat, smoke only, heat only, smoke and heat). The **SD-401** is the stand-alone version powered by a 1.5V AA alkaline battery.



GS-133 / GS-130

Voltage (GS-133)	12 V DC
Voltage (GS-130)	230 V/50 Hz, 5 W consumption
Sensitivity	1st level 10% LEL; 2nd level 20% LEL
LEL	LEL = Lower Explosive Limit
Buzzer sound level	94 dB/0.3 m
Relay output	triggering at 1^{st} or 2^{nd} LEL level,
	max. 230 V/5 A
Detection method	hot fiber (catalytic combustion)
Enclosure protection	IP 30 (EN 60 529)
Dimensions	100 x 73 x 39 mm

Gas-Leak Detectors

The detector indicates leaks of all kinds of combustible gases (such as Natural Gas, Lighting Gas, Propane, Butane, Acetylene, Hydrogen etc.) and reacts by signaling two levels of gas concentration. It is powered by 12 V DC. High stability, sensitivity and a long lifetime are the characteristic features of the detector. The apparatus indicates the gas leak acoustically and optically. It is also equipped with an output relay with selectable functions. The GS-130 detector is a mains-powered version (230 V AC).



LD-81 / LD-12

Operating environment	II. General indoor,
-10 to +40	°C, EN 50130-4, EN 55022
Enclosure protection	IP 68
Power supply LD-12	12 V DC ± 15 %; 2 mA
Dimensions	53 x 20 x 10 mm

Flood Detector

The detector works as an indicator of a room being flooded by water (e.g. cellars, bathrooms). This information is sent to an alarm system to send out an alert message. The LD-81 is connectible to an Oasis alarm system via a JA-81M



wireless detector and to a PROFI system via a JA-60N. The LD-81 detector does not need any power as it takes its power supply from the JA-81M's circuit. The LD-12 detector is powered by 12 V and offers NO/NC output.

Magnetic Detectors

SA-200A Magnetic contact with terminal unit, dimensions 49 x 14 x 13 mm.

SA-204 Surface metal contact for industrial applications and also metal doors, wired, 49 x 17 x 9 mm, working distance max. 40 mm.

SA-210 Stud contact with terminal unit, \emptyset 10 mm, magnet length 15 mm, relay 23 mm, white design.

SA-211 Stud mini contact with extra shallow cable Ø 9 mm, magnet length 3 mm, relay 14 mm, working distance max. 19 mm, white design.





Hard-wired Sirens



Outdoor Backup Sirens

OS-360A / OS-365A

The OS-360A and OS-365A are outdoor sirens with a built in automatically charging NiCd battery controlled by a microprocessor. There is not only acoustic signalization but also LED indication with an alarm memory as well. The

Voltage	12 V DC
Back up battery	NiCd 4.8 V 1.8 Ah
Acoustic power of OS-360A	113 dB/m
Acoustic power with additional siren AC	CM-360 118 dB/m
Acoustic power of OS-365A	110 dB/m

housing of the sirens is made from a solid color-stable plastic. The sirens comply with security level 3. The sirens can be used in practically any security system thanks to its adjustable parameters. The acoustic signalling of setting/unsetting the security system is one of the optional functions of the siren. The OS-360A siren has a piezo-electric siren suitable mainly for the use in a corridor space (e.g. a street) and the OS-365A is more suitable for free space areas thanks to its magneto-dynamic siren. The electronics in the siren is protected against corrosion by resistant varnish and highly reliable dry-reed relays are used in the construction of the tamper contacts in case the siren is taken down off the wall or it is opened. The siren is also available as a cheaper non-back-up solution, the OS-350.







Sirens

SA-103

SA-105 Piezo-electric siren 120 dB. Piezo-electric siren 125 dB, warble tone. **SA-107 SA-402** Interior siren, loudspeaker, 2 tones, 115 dB. **SA-530** Magneto-dynamic siren 117 dB, small size. Back-up magneto-dynamic siren 113 dB, small size. **SA-531B** SA-913/913F Interior piezo-electric siren, white plastic, the F version has a strobe light – it is possible to activate only the strobe light. SA-87LR Interior piezo-electric siren with LED strobe light (120 dB), it is possible to activate only the strobe light.





Mini piezo-electric siren 110 dB.





Do you feel safe at home?

She woke up in the middle of the night with an unpleasant feeling. She hears a strange faint noise on the ground floor of the house. When she came out of the bedroom into the hall, she was sure that there was someone in the house... Is this story really only a bad dream? There are several ways to secretly and quietly send out a distress signal. Sending a panic alarm is totally quiet and unnoticeable and help will arrive within minutes.

Universal GSM Communicators

GD-06 ALLEGRO

GSM Universal Communicator

Voltage	12 V DC
GSM band	900/1800 MHz
Number of term	ninals 6
Relay output	switch-over contact max. 24 V/2 A
Dimensions	76 x 110 x 33 mm
Integrated convertible antenna	
Complies with	EN 60950, EN 301489-1, EN 301489-7,
	EN 201/10_1 EN 201511

The GD-06 is a universal device for sending information, data collection and in-house appliance or process control. It can communicate through SMS messages, GPRS data and direct control from any phone by DTMF commands. It is possible to monitor the status of the GD-06, set its parameters and control outputs very conveniently from the secure internet web site

www.GSMLink.cz. The GD-06 has 6 fully programmable ports (inputs/outputs) and an output relay. A temperature sensor is integrated too. During input activation it transmits information by SMS, voice calls, or GPRS data. It is possible to choose digital or analogue input reading modes. Outputs are able to be controlled by calling from pre-defined phone numbers, by SMS messages, by DTMF commands or via the GSMLink web site. Outputs can be switched as latches for pre-defined times (impulse mode) or be triggered by the internal temperature sensor.



GD-04 DAVID

Universal GSM Communicator

Voltage 11 - 13 V DC (adapter included in packaging)		
Stand-by consumption approx. 20 mA		
Consumption while communicating 500 mA		
Communication band of GSM module		
GSM 850/900/1800/1900 MHz		
Output power of the transmitter 2 W for GSM 850/900,		
1 W for GSM 1800/1900		
Input terminals A, B, C and D activation		
by connecting to GND		
Outputs terminals X1, X2 and Y1, Y2 2x closing contact		
with safety fuse max. 5 A/250 V		
Environment II. common internal (-10 °C to +40 °C)		
Dimensions (without antenna) 76 x 110 x 33 mm		

The GD-04 DAViD has a function of a multi channel universal GSM communicator and controller. It has four inputs (A, B, C a D) and two relays outputs (X and Y) with contacts load 5 A/250 V. Those two relays can be operated by SMS commands or by unanswered phone calls from authorized numbers for free (up to 50 numbers can be set for each relay). While setting the authorized number for operating with a phone call, you can also set the limit of operating phone calls and when it is reached DAViD ignores any phone call coming from that number. This function is suitable for any pre-

paid service (e.g. number of uses of the parking lot etc). The output switching time can be set from 1 second to 10 hours. Activation and deactivation of the inputs can be reported by preset SMS message (or by a phone call as well) to up to 8 phone numbers. Inputs recognize opening and closing of the contact and can send different messages when the contact is opened or closed. The text report can be supported by a phone call as well to all the numbers to which SMS messages were sent.

The GD-04 DAViD can be extended with many extension modules. The GD-04R radio module enables input activation (A to D) by wireless buttons and detectors from the Oasis system. Relays X and Y in DAViD can be locally operated by RC-8x wireless buttons (that means that a connected device can be operated by mobile phone and by remote controller as well). DAViD can also report on the state of its output relays (X and Y) to UC and AC wireless receivers. A heating system can be operated (locally or remotely via mobile phone) in cooperation with TP-8x wireless thermostats. A GD-04D DTMF module enables the operating of DAViD's output relays by a phone call and numeral code entry on a phone keypad. The GD-04A backup battery provides approximately 12 to 24 hours backup time in cases of power failure.

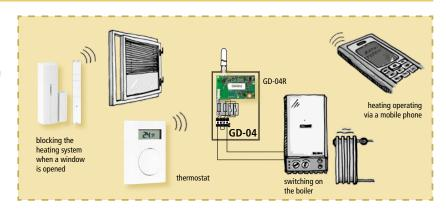
DAVID can be set by programming SMS messages or by using GDLink software from a computer or just by filling in a simple form on **www.david.jablotron.com**. The **GD-04P** connecting cable is necessary for setting up DAVID from a PC via **GDLink** software.



GD-04 DAViD application

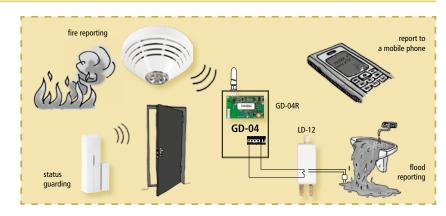
Heating control

- The heating system can be switched on/off remotely
- Switched on heater is controlled by the thermostat TP-83 according to a weekly program
- DAViD reports on the critical temperatures by SMS messages on a user's mobile phone
- The information about current room temperature is included in a status SMS message
- A window opening automatically blocks the heating system and saves heating costs



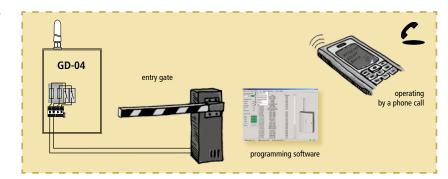
Reporting on critical status

- The various statuses can be monitored in the premises through detectors and DAViD reports to the user with SMS messages Examples:
- JA-80S wireless smoke detector warns in the case of a fire starting
- LD-12 hard-wired flood detector reports on growing water level
- JA-81M universal transmitter and wireless door opening detector has an input for an external detector and can transmit any status information



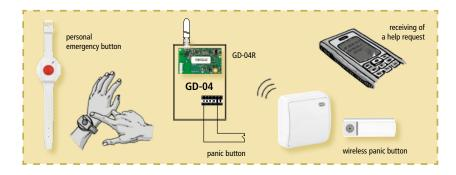
Opening of entry gate or garage door

- The user can operate a gate or garage door for free via an unaswered phone call to DAViD
- Up to 100 authorised numbers can be set for operating an output
- The credit for up to 50 "entries" can be set for every number
- The entry gate can be operated by a phone call and code entry from any phone when a GD-04D DTMF module is used



Calling for help in an emergency

- DAViD can be used for calling for help in an emergency via a SMS message or a phone call
- The RC-87 wireless emergency button is mainly used for personal emergency warnings. It is watter proof and can be worn as a wrist watch or as a necklace.
- The RC-88 wireless panic button or RC-89 door bell button can be used for panic activation



Marketing and training items

Oasis Display Boards

As per customer request we are offering Oasis and JA-63 PROFI display boards for professional presentation of Jablotron products in show rooms.





Catalogues and **Leaflets**

To support sales and marketing promotion of Jablotron products we have prepared highly professional catalogues and leaflets. Various language versions are available.









The PS-03 Presentation Kit

The best way of training installers is their active involvement in a real installation. This can be easily done, even in a meeting room, using the PS-03 presentation kit.



The PS-04 Presentation Kit for Oasis JA-80 Systems

A fully working intrusion alarm system kit in a practical metal suitcase for customer demonstrations which helps installers to promote the Oasis system in the right way.







JABLOTRON ALARMS a.s.

Pod Skalkou 33 466 01 Jablonec nad Nisou Czech Republic

www.jablotron.com export@jablotron.cz

Export Department

tel.: +420 483 559 995 fax: +420 483 559 973 export@jablotron.cz

Technical Support

tel.: +420 483 559 940 fax: +420 483 559 993 support@jablotron.cz